

## SELECTING

PLANTS

FOR

# POLLINATORS




### A REGIONAL GUIDE FOR FARMERS, LAND MANAGERS, AND GARDENERS IN THE

# CHIHUAHUAN DESERT PROVINCE



1 Chander, La

INCLUDING THE STATES OF ARIZONA, NEW MEXICO AND TEXAS



## TABLE OF CONTENTS

WHY SUPPORT POLLINATORS?	4
GETTING STARTED	5
CHIHUAHUAN DESERT PROVINCE	6
MEET THE POLLINATORS	8
PLANT TRAITS	10
DEVELOPING PLANTINGS	12
FARMS	13
PUBLIC LANDS	14
HOME LANDSCAPES	15
BLOOM PERIODS	16
PLANTS THAT ATTRACT POLLINATORS	18
HOST PLANTS	20
CHECKLIST	22
RESOURCES AND FEEDBACK	23

This is one of several guides for different regions in the United States. We welcome your feedback to assist us in making the future guides useful. Please contact us at feedback@pollinator.org

Cover photo of Monarch butterflies by Stephen Buchmann

### SELECTING PLANTS FOR POLLINATORS

A REGIONAL GUIDE FOR

#### FARMERS, LAND MANAGERS,

#### **AND GARDENERS**

IN THE

ECOLOGICAL REGION OF THE

**CHIHUAHUAN DESERT** 

#### PROVINCE

INCLUDING THE STATES OF: ARIZONA, NEW MEXICO, TEXAS

A NAPPC AND POLLINATOR PARTNERSHIP PUBLICATION

This guide was funded by the National Fish and Wildlife Foundation, the C.S. Fund, the Plant Conservation Alliance, the U.S. Forest Service, and the Bureau of Land Management with oversight by Pollinator Partnership (pollinator.org), in support of the North American Pollinator Protection Campaign (NAPPC–nappc.org).

### WHY SUPPORT POLLINATORS?

IN THEIR 1996 BOOK, THE FORGOTTEN POLLINATORS, Buchmann and Nabhan estimated that animal pollinators are needed for the reproduction of 90% of flowering plants and one third of human food crops. Each of us depends on these industrious pollinators in a practical way to provide us with the wide range of foods we eat. In addition, pollinators are part of the intricate web that supports the biological diversity in natural ecosystems that helps sustain our quality of life.

Abundant and healthy populations of pollinators can improve fruit set and quality, and increase fruit size. In farming situations this increases production per acre. In the wild, biodiversity increases and wildlife food sources increase.

Cantelope, broccoli, citrus and cabbage are some of the crops raised in the Chihuahuan Desert Province that rely on honey bees and native bees for pollination. Domestic honey bees pollinate approximately \$10 billion worth of crops in the U.S. each year.

Unfortunately, the numbers of both native pollinators and domesticated bee populations are declining. They are threatened by habitat loss, disease, and the excessive and inappropriate use of pesticides. The loss of commercial bees to Colony Collapse Disorder (CCD) has highlighted how severe the issues of proper hive management are to reduce stresses caused by disease, pesticide use, insufficient nutrition, and transportation practices. Currently, the pollination services that the commercial beekeeping industry provides are receiving much needed research and conservation resources. The efforts to understand the threats to commercial bees should help us understand other pollinators and their roles in the environment as well.

It is imperative that we take immediate steps to help pollinator populations thrive. The beauty of the situation is that by supporting pollinators' need for habitat, we support our own needs for food and support diversity in the natural world.

Thank you for taking time to consult this guide. By adding plants to your landscape that provide food and shelter for pollinators throughout their active seasons and by adopting pollinator friendly landscape practices, you can make a difference to both the pollinators and the people that rely on them.

Kelly Bills Executive Director Pollinator Partnership "FARMING FEEDS
THE WORLD, AND
WE MUST REMEMBER
THAT POLLINATORS
ARE A CRITICAL
LINK IN OUR FOOD
SYSTEMS."

-- PAUL GROWALD, CO-FOUNDER, POLLINATOR PARTNERSHIP

### **GETTING STARTED**





THIS REGIONAL GUIDE IS just one in a series of plant selection tools designed to provide information on how individuals can influence pollinator populations through choices they make when they farm a plot of ground, manage large tracts of public land, or plant a garden. Each of us can have a positive impact by providing the essential habitat requirements for pollinators including food, water, shelter, and enough space to allow pollinators to raise their young.

Pollinators travel through the landscape without regard to property ownership or state boundaries. We've chosen to use R.G. Bailey's classification system to identify the geographic focus of this guide and to underscore the connections between climate and vegetation types that affect the diversity of pollinators in the environment.

Bailey's Ecoregions of the United States, developed by the United

States Forest Service, is a system created as a management tool and is used to predict responses to land management practices throughout large areas. This guide addresses pollinator-friendly land management practices in what is known as the Chihuahuan Desert Province.

Portions of Arizona, New Mexico, and Texas make up the 85,200 square miles of this generally dry desert province. The topography is primarily gently rolling plains with elevations up to 5,000 feet for some isolated mountains. Summers in this province are long and hot while winters are short but may include periods of below-freezing weather. Average annual temperatures are mild, ranging from 50° to 65°F.

This province is characterized by little rainfall throughout most of the year with intense summer storms from July until October. Common species include honey mesquite, cacti (particularly prickly pears), yuccas, creosote bush, lechuguilla, candelilla, ocotillo, juniper, and pinyons.

Many areas of this province are as yet undeveloped, however, building in some parts has eliminated some of the natural ecosystems upon which the region's pollinators depend. Long before there were homes and farms in this area, the original, natural vegetation provided continuous shelter resources and adjacent feeding opportunities for wildlife, including pollinators. In choosing plants, aim to create habitat for pollinators that allow adequate food, shelter, and water sources. Most pollinators have very small home ranges. You will make a difference by understanding the vegetation patterns on the farm, forest, or neighbor's yard adjacent to your property. With this information in hand, your planting choices will better support the pollinators' need for food and shelter as they move through the landscape.

# 

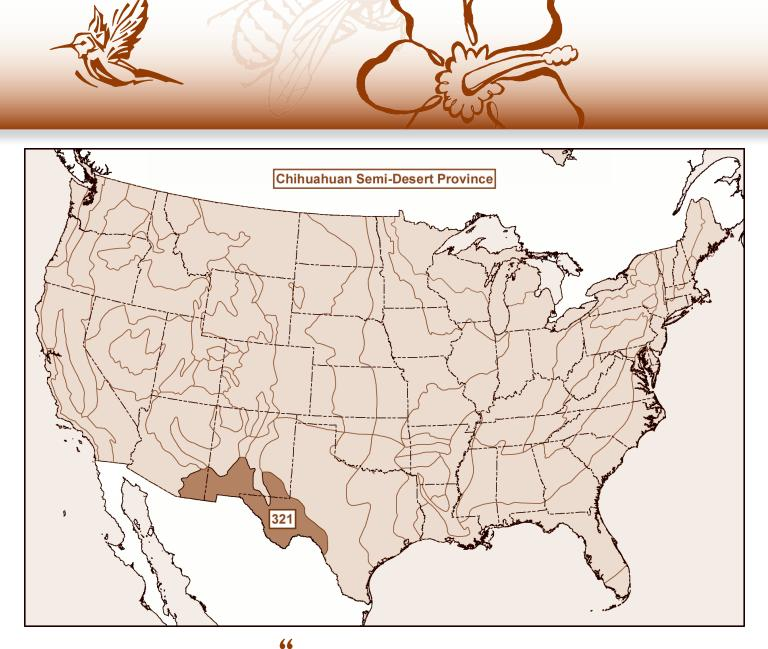


### THE CHIHUAHUAN DESERT PROVINCE

- This region is designated number 321 in the Baileys' Ecosystem Provinces. To see a map of the provinces go to: fs.fed.us/colorimagemap/ecoreg1\_provinces.html
- Not sure about which bioregion you live or work in? Go to pollinator.org and click on Ecoregion Locator for help.
- 🕷 85,200 square miles within Arizona, New Mexico, and Texas.
- Primarily gently undulating plains including basins, playas, and extensive dunes of silica sand.
- **ﷺ** Elevations up to 5,000 feet.
- ₩ Average annual temperature range from 50° to 65°F.
- **%** Mean annual precipitation at El Paso, Texas, is 8.65" (221mm).
- 🕷 USDA Hardiness Zones 6b-8b (1990 version).

### **CHARACTERISTICS**

- X Dominated by various thorny shrubs growing in open stands or low, closed thickets.
- **%** Honey mesquite is common on deep soils.
- Cacti, especially prickly pear, are common, but less so than in the Sonoran Desert.
- Common trees include cottonwoods, junipers, pinyons, and, on higher mountains, oak, Douglas fir, white fir, and pines.



The Chihuahuan Desert Province includes the states of:

Arizona

New Mexico

Texas

ADDING NATIVE PLANTINGS IN RIPARIAN AREAS TO IMPROVE POLLINATOR HABITAT MAKES SENSE IN ADVANCING OUR FAMILY FARM'S CONSERVATION AND ECONOMIC OBJECTIVES, ENHANCING BENEFICIAL WILDLIFE AND IMPROVING POLLINATION IN OUR ORCHARD

--LEE MCDANIEL, FARMER AND PRESIDENT, NATIONAL ASSOCIATION OF CONSERVATION DISTRICTS

### MEET THE POLLINATORS



Monarch butterflies, long distance migrants.

#### A female leafcutter bee on a sunflower.



# WHO ARE THE POLLINATORS?

#### BEES

Bees are the best documented pollinators in the natural and agricultural landscapes of the Chihuahuan Desert Province. A wide range of crops including cantelope, broccoli, citrus and cabbage are just a few plants that benefit from bee pollinators.

Most of us are familiar with the colonies of honey bees that have been the workhorses of agricultural pollination for years in the United States. They were imported from Europe almost 400 years ago.

There are nearly 4000 species of native ground and twig nesting bees in the U.S. Some form colonies while others live and work a solitary life. Native bees currently pollinate many crops and can be encouraged to do more to support agricultural endeavors if their needs for nesting habitat are met and if suitable sources of nectar, pollen, and water are provided. Bees have tongues of varying lengths that help determine which flowers they can obtain nectar and pollen from.

The bumble bee (*Bombus* spp.) forms small colonies, usually underground. They are generalists, feeding on a wide range of plant material from February to November and are important pollinators of tomatoes. The sweat bee (family *Halictidae*) nests underground. Various species are solitary while others form loose

#### colonies.

Solitary bees include carpenter bees (*Xylocopa* spp.), which nest in wood; digger, or polyester bees (*Colletes* spp.), which nest underground; leafcutter bees (*Megachile* spp.), which prefer dead trees or branches for their nest sites; and mason bees (*Osmia* spp.), which utilize cavities that they find in stems and dead wood. Cactus bees (*Diadasia* spp.) are also solitary ground nesters.

#### BUTTERFLIES

Gardeners have been attracting butterflies to their gardens for some time. These insects tend to be eye-catching, as are the flowers that attract them. Position flowering plants where they have full sun and are protected from the wind. Also, you will need to provide open areas (e.g. bare earth, large stones) where butterflies may bask, and moist soil from which they may get needed minerals. By providing a safe place to eat and nest, gardeners can also support the pollination role that butterflies play in the landscape. It might mean accepting slight damage to the plants, known as host plants, that provide food for the larval stage of the butterfly.

A diverse group of butterflies are present in garden areas and woodland edges that provide bright flowers, water sources, and specific host plants. Numerous trees, shrubs, and herbaceous plants support butterfly populations.

Butterflies are in the Order *Lepidoptera*. Some of the species in



the Chihuahuan Desert Province are Brush-footed, Gossamerwinged, Swallowtail, Parnassian, Skipper, White, Sulphur and Milkweed butterflies. They usually look for flowers that provide a good landing platform.

Wet mud areas provide butterflies with both the moisture and minerals they need to stay healthy. Butterflies eat rotten fruit and even dung, so don't clean up all the messes in your garden!

### MOTHS

Moths are most easily distinguished from butterflies by their antennae. Butterfly antennae are simple with a swelling at the end. Moth antennae differ from simple to featherlike, but never have a swelling at the tip. In addition, butterflies typically are active during the day; moths at night. Butterfly bodies are not very hairy, while moth bodies are quite hairy and more stout.

Moths, generally less colorful than butterflies, also play a role in pollination. They are attracted to flowers that are strongly sweet smelling, open in late afternoon or night, and are typically white or pale colored.

#### BEETLES

Over 30,000 species of beetles are found in the United States and many of them can be found on flower heads. Gardeners have yet to intentionally draw beetles to their gardens, possibly because beetle watching isn't as inspiring as butterfly or bird watching. Yet beetles do play a role in pollination. Some have a bad reputation because they can leave a mess behind, damaging plant parts that they eat. Beetles are not as efficient as some pollinators. They wander between different species, often dropping pollen as they go.

Beetle pollinated plants tend to be large, strong scented flowers with their sexual organs exposed. They are known to pollinate Magnolia, sweetshrub (*Calycanthus*), paw paws, and yellow pond lilies.

### **FLIES**

It may be hard to imagine why one would want to attract flies to the garden. However, like beetles, the number of fly species and the fact that flies are generalist pollinators (visit many species of plants), should encourage us all to leave those flies alone and let them do their job as pollinators.

Recent research indicates that flies primarily pollinate small flowers that bloom under shade and in seasonally moist habitats. The National Research Council's *Status* of Pollinators in North America study states that flies are economically important as pollinators for a range of annual and bulbous ornamental flowers.

Plants pollinated by the fly include the American pawpaw (*Asimina triloba*), dead horse arum (*Helicodiceros muscivorus*), skunk cabbage (*Symplocarpus foetidus*), goldenrod (*Solidago* spp.), and members of the carrot family like Queen Anne's lace (*Daucus carota*).

### BIRDS

Hummingbirds are the primary birds which play a role in pollination in North America. Their long beaks and tongues draw nectar from tubular flowers. Pollen is carried on both the beaks and feathers of different hummingbirds. The regions closer to the tropics, with warmer climates, boast the largest number of hummingbird species and the greatest number of native plants to support the bird's need for food. White-winged doves (Zenaida asiatica) are also pollinators of the saguaro cactus (Carnegeia gigantea) in the south central United States.

Bright colored tubular flowers attract hummingbirds to gardens throughout the United States. Hummingbirds can see the color red; bees cannot. Many tropical flowers grown in the Chihuahuan Desert Province, along with native woodland edge plants, attract hummingbirds.

### BATS

Bats play an important role in pollination in the Chihuahuan Desert Province where they feed on agave and cactus. The longnosed bats' head shape and long tongue allows it to delve into flower blossoms and extract both pollen and nectar.

### PLANT TRAITS

### WHICH FLOWERS DO THE POLLINATORS PREFER?

NOT ALL POLLINATORS ARE found in each North American province, and some are more important in different parts of the United States. Use this page as a resource to understand the plants and pollinators where you live.

Plants can be grouped together based on the similar characteristics of their flowers. These floral characteristics can be useful to predict the type of pollination method or animal that is most effective for that group of plants. This association between floral characteristics and pollination method is called a pollination syndrome.

The interactions of animal pollinators and plants have influenced the evolution of both groups of organisms. A mutualistic relationship between the pollinator and the plant species helps the pollinator find necessary pollen and nectar sources and helps the plant reproduce by ensuring that pollen is carried from one flower to another.

Plant				
Trait	Bats	Bees	Beetles	
Color	Dull white, green or purple	Bright white, yellow, blue, or UV	Dull white or green	
Nectar guides	Absent	Present	Absent	
Odor	Strong musty; emitted at night	Fresh, mild, pleasant	None to strongly fruity or fetid	
Nectar	Abundant; somewhat hidden	Usually present	Sometimes present; not hidden	
Pollen	Ample	Limited; often sticky and scented	Ample	
Flower Shape	Regular; bowl shaped – closed during day	Shallow; have landing platform; tubular	Large bowl-like, Magnolia	

This chart and more information on pollinator syndromes can be found at:



## AND THE POLLINATORS THEY ATTRACT

# Pollinator

Birds	Butterflies	Flies	Moths	Wind	
Scarlet, orange, red or white	Bright, including red and purple	Pale and dull to dark brown or purple; flecked with translucent patches		Dull green, brown, or colorless; petals absent or reduced	
Absent	Present	Absent Absent		Absent	
None	Faint but fresh	Putrid	Strong sweet; emitted at night	None	
Ample; deeply hidden	Ample; deeply hidden	Usually absent	Ample; deeply hidden	None	
Modest	Limited	imited Modest in amount		Abundant; small, smooth, and not sticky	
Large funnel like; cups, strong perch support	Narrow tube with spur; wide landing pad	Shallow; funnel like or complex and trap-like	Regular; tubular without a lip	Regular; small and stigmas exerted	

http://fs.fed.us/wildflowers/pollinators/syndromes.shtml

### DEVELOPING LANDSCAPE PLANTINGS THAT PROVIDE POLLINATOR HABITAT

WHETHER YOU ARE A FARMER of many acres, land manager of a large tract of land, or a gardener with a small lot, you can increase the number of pollinators in your area by making conscious choices to include plants that provide essential habitat for bees, butterflies, moths, beetles, hummingbirds and other pollinators.

### FOOD:

Flowers provide nectar (high in sugar and necessary amino acids) and pollen (high in protein) to pollinators.

Fermenting fallen fruits also provide food for bees, beetles and butterflies. Specific plants, known as host plants, are eaten by the larvae of pollinators such as butterflies.

• Plant in groups to increase pollination efficiency. If a pollinator can visit the same type of flower over and over, it doesn't have to relearn how to enter the flower and can transfer pollen to the same species, instead of squandering the pollen on unreceptive flowers.

• Plant with bloom season in mind, providing food from early spring to late fall. (see Bloom Periods pp.16-17)

- Plant a diversity of plants to support a variety of pollinators. Flowers of different color, fragrance, and season of bloom on plants of different heights will attract different pollinator species and provide pollen and nectar throughout the seasons.
- Many herbs and annuals, although

not native, are very good for pollinators. Mint, oregano, garlic, chives, parsley and lavender are just a few herbs that can be planted. Old fashioned zinnias, cosmos, and single sunflowers support bees and butterflies.

• Recognize weeds that might be a good source of food. For example, dandelions provide nectar in the early spring before other flowers open. Plantain is alternate host for the Baltimore Checkerspot.

• Learn and utilize Integrated Pest Management (IPM) practices to address pest concerns. Minimize or eliminate the use of pesticides.

### SHELTER:

Pollinators need protection from severe weather and from predators as well as sites for nesting and roosting.

• Incorporate different canopy layers in the landscape by planting trees, shrubs, and different-sized perennial plants.

• Leave dead snags for nesting sites of bees, and other dead plants and leaf litter for shelter.

- Build bee boxes to encourage solitary, non-aggressive bees to nest on your property.
- Leave some areas of soil uncovered to provide ground nesting insects easy access to underground tunnels.
- Group plantings so that pollinators can move safely through the landscape protected from predators.
- Include plants that are needed

by butterflies during their larval development.

### WATER:

A clean, reliable source of water is essential to pollinators.

- Natural and human-made water features such as running water, pools, ponds, and small containers of water provide drinking and bathing opportunities for pollinators.
- Ensure the water sources have a shallow or sloping side so the pollinators can easily approach the water without drowning.

Your current landscape probably includes many of these elements. Observe wildlife activity in your farm fields, woodlands, and gardens to determine what actions you can take to encourage other pollinators to feed and nest. Evaluate the placement of individual plants and water sources and use your knowledge of specific pollinator needs to guide your choice and placement of additional plants and other habitat elements. Minor changes by many individuals can positively impact the pollinator populations in your area. Watch for - and enjoy - the changes in your landscape!

• CAUTION: Remember that pesticides are largely toxic to pollinators. Extreme caution is warranted if you choose to use any pesticide. Strategically apply pesticides only for problematic target species.



Citrus, melons, and berries are a few of the food crops in the Chihuahuan Desert Province that will benefit from strong native bee populations that boost pollination efficiency. Incorporate different plants throughout the farm that provide food for native populations when targeted crops are not in flower.

Farmers have many opportunities to incorporate pollinator-friendly land management practices on their land which will benefit the farmer in achieving his or her production goals:

- Manage the use of pesticides to reduce the impact on native pollinators. Spray when bees aren't active (just after dawn) and choose targeted ingredients.
- Carefully consider the use of herbicides. Perhaps the targeted

weeds can provide needed food for pollinators.

- Minimize tillage to protect ground nesting pollinators.
- Ensure water sources are scattered throughout the landscape.
- Choose a variety of native plants to act as windbreaks, riparian buffers, and field borders throughout the farm.
- Plant unused areas of the farm with temporary cover crops that can provide food or with a variety of trees, shrubs, and flowers that provide both food and shelter for pollinators.

• Check with your local Natural Resources Conservation Service (NRCS) office to see what technical and financial support might be available to assist you in your effort to provide nectar, pollen, and larval food sources for pollinators on your farm.



FOOD SUPPLIES FOR

### POLLINATION

### THE FOLLOWING

WINTER."


-- DAN CUMMINGS, CHICO, CALIFORNIA ALMOND GROWER.



### **PUBLIC LANDS**

FROM HUMMINGBIRDS TO BEETLES. TO **BUTTERFLIES**, **NATURE'S POLLINATORS HELP KEEP MIDEWIN'S TALLGRASS PRAIRIE** RESTORATIONS **FULL OF DIVERSE FLOWERING** PLANTS. INSECT MONITORING **PROVIDES A KEY MEASURE OF OUR** SUCCESS.

-- LOGAN LEE PRAIRIE SUPERVISOR, MIDEWIN NATIONAL TALLGRASS PRAIRIE



Public lands are maintained for specific reasons ranging from high impact recreation to conservation. In the Chihuahuan Desert Province. natural areas have been altered to allow for roads, buildings, open lawn areas, boat ramps, and vistas. Less disturbed natural areas can be augmented with plantings of native plant species. Existing plantings around buildings and parking areas should be evaluated to determine if pollinator-friendly plants can be substituted or added to attract and support pollinators. Public land managers have a unique opportunity to use their plantings as an education tool to help others understand the importance of pollinators in the environment through signs, brochures, and public programs.

In an effort to increase populations of pollinators the land manager can:

- Inventory and become
- knowledgeable of local pollinators.
- Provide connectivity between vegetation areas by creating corridors of perennials, shrubs, and trees that provide pollinators shelter and food as they move through the landscape.
- Maintain a minimum of lawn areas that support recreational needs.
- Restrict the use of pesticides and herbicides.
- Provide water sources in large open areas.
- Maintain natural meadows and openings that provide habitats for sun-loving wildflowers and grasses.
- Remove invasive species and encroaching shrubs and trees.

### HOME LANDSCAPES



"A GARDEN IS ONLY AS RICH AND BEAUTIFUL AS THE INTEGRAL HEALTH OF THE SYSTEM; POLLINATORS ARE ESSENTIAL TO THE SYSTEM - MAKE YOUR HOME THEIR HOME."

-- DERRY MACBRIDE NATIONAL AFFAIRS AND LEGISLATION CHAIRWOMAN, GARDEN CLUB OF AMERICA Gardeners have a wide array of plants to use in their gardens. Native plants, plants introduced from years of plant exploration from around the world, and plants developed by professional and amateur breeders can be found in garden centers, in catalogs, and on web-sites. Use your knowledge of pollinator needs to guide your choices.

- Choose a variety of plants that will provide nectar and pollen throughout the growing season.
- Resist the urge to have a totally manicured lawn and garden. Leave bare ground for ground nesting bees. Leave areas of dead wood and leaf litter for other insects.
- Strive to eliminate the use of all pesticides.
- Find local resources to help you in your efforts. Contact your local county extension agent or native plant society. Visit your regional botanic gardens and arboreta.



The scale of your plantings will vary but it is important to remember that you are trying to provide connectivity to the landscape adjacent to your property. Don't just look within your property boundaries. If your neighbor's property provides an essential element, such as water, which can be utilized by pollinators visiting your land, you may be able to devote more space to habitat elements that are missing nearby. It is best to use native plants which have evolved to support the needs of specific native pollinators. Some pollinators, however, are generalists and visit many different plants, both native and non-native. Be sure that any non-native plants you choose to use are not invasive. Remember that specialized cultivars sometimes aren't used by pollinators. Flowers that have been drastically altered, such as those that are double or a completely different color than the wild species, often prevent pollinators from finding and feeding on the flowers. In addition, some altered plants don't contain the same nectar and pollen resources that attract pollinators to the wild types.

• CAUTION: Take time to evaluate the source of your plant material. You want to ensure you get plants that are healthy and correctly identified. Your local native plant society can help you make informed decisions when searching for plants.

### **BLOOM PERIODS**

### FOR THE CHIHUAHUAN DESERT PROVINCE

The following chart lists plants and the time they are in bloom throughout the growing seasons. Choose a variety of flower colors and make sure something is blooming at all times! Note for all charts: When more than one species of the same genus is useful, the genus name is followed by "spp."

Botanical Name	Common Name	Feb	March	April	May
	Tre	ees & Shru	bs		
Aloysia gratissima	whitebrush			white	white
Chilopsis linearis	desert willow				whitish tinged with purple
Cylindropuntia imbricata	tree chollo				
Dalea greggii	Gregg's prairie clover			purple to reddish- purple	purple to reddish- purple
Fouquieria splendens	ocotillo	red to red- orange	red to red- orange	red to red-orange	red to red-orange
Leucophyllum frutescens	Texas barometer bush				
Mahonia trifoliolata	algerita		yellow	yellow	yellow
Prosopis velutina	velvet mesquite		greenish- yellow	greenish-yellow	greenish-yellow
Purshia mexicana	Mexican cliffrose				yellowish-white
Sophora secundiflora	mescal bean			violet	violet
Yucca torreyi	a torreyi Torrey's yucca			white to cream	white to cream
	Pere	ennial Flow	vers		
Asclepias asperula ssp. capricornu	antelopehorns				greenish-white
Calylophus hartwegii	Hartweg's sundrops				yellow
Echinocereus pectinatus	rainbow cactus			yellow	yellow
Ipomoea leptophylla	bush morning-glory				
Mirabilis multiflora	Colorado four-o'clock				
Nicotiana obtusifolia	desert tobacco		white	white	white
Penstemon cardinalis	cardinal beardtongue				red
Salvia penstemonoides	big red sage				

June	July	August	September	Oct	Nov				
Trees & Shrubs									
white	white	white	white						
whitish tinged with purple	whitish tinged with purple	whitish tinged with purple							
magenta	magenta								
purple to reddish-purple	purple to reddish-purple	purple to reddish- purple							
	purple	purple	purple						
greenish-yellow	greenish-yellow	greenish-yellow							
yellowish-white	yellowish-white								
	Perenni	al Flowers							
greenish-white	greenish-white	greenish-white							
yellow	yellow	yellow	yellow						
	rose-purple	rose-purple							
purplish-red	purplish-red	purplish-red	purplish-red	purplish-red					
white									
red	red								
red	red	red	red						

### PLANTS THAT ATTRACT POLLINATORS FOR THE CHIHUAHUAN DESERT PROVINCE



The following chart lists plants that attract pollinators. It is not exhaustive, but provides guidance on where to start. Annuals, herbs, weeds, and cover crops provide food and shelter for pollinators, too.

Botanical Name	Botanical Name Common Name		Height	
	Trees & S	hrubs		
Aloysia gratissima	whitebrush	white	3-10′	
Chilopsis linearis	desert willow	whitish tinged with purple	10-20′	
Cylindropuntia imbricata	tree chollo	magenta	3-6′	
Dalea greggii	Gregg's prairie clover	purple to reddish-purple	6-12″	
Fouquieria splendens	ocotillo	red to red-orange	10-20′	
Leucophyllum frutescens	Texas barometer bush	purple	4-8'	
Mahonia trifoliolata	algerita	yellow	3-6'	
Prosopis velutina	velvet mesquite	greenish-yellow	20-55′	
Purshia mexicana	Mexican cliffrose	yellowish-white	4-8'	
Sophora secundiflora	mescal bean	violet	15-35′	
Yucca torreyi	Torrey's yucca	white to cream	6-20'	
	Perennial F	lowers		
Asclepias asperula ssp.capricornu	antelopehorns	greenish-white	1-2'	
Calylophus hartwegii	Hartweg's sundrops	yellow	8-16″	
Echinocereus pectinatus	rainbow cactus	yellow	8-12″	
Ipomoea leptophylla	bush morning-glory	rose-purple	2-3'	
Mirabilis multiflora	Colorado four-o'clock	purplish-red	1-2′	
Nicotiana obtusifolia	desert tobacco	white	2-3'	
Penstemon cardinalis	cardinal beardtongue	red	2-3'	
Salvia penstemonoides	big red sage	red	3-5'	



Flower Season	Sun	Soil	Visitation by Pollinator	Also a host plant
		Trees & Shrubs		
Apr-Sep	full sun	silty, gravelly, or rocky	bees	
May-Aug	full sun	gravelly alluvium	bees, bumblebees, hummingbirds	
Jun-Jul	full sun	silty	cactus bees	
Apr-Aug	full sun	gravelly limestone	bees, flies	
Feb-May	full sun	rocky, well drained	hummingbirds	
Jul-Sep	full sun	rocky, well drained, alkaline	bees, bumblebees, hummingbirds	
Mar-May	full sun	rocky limestone	bees, flies, butterflies	
Mar-Aug	full sun	silty, gravelly, or rocky	bees, flies, butterflies	
May-Jul	full sun	rocky, well drained	bees, flies	
Apr-May	full sun	well drained, alkaline	bees, bumblebees, hummingbirds	
Apr-May	full sun	silty, gravelly, well drained	yucca moths	х
		Perennial Flowers		
May-Aug	full sun	silty	moths, butterflies, bees, wasps	x
May-Sep	full sun	silty to sandy	moths, hawkmoths	
Apr-May	full sun	rocky limestone	bees, bumblebees, flies, butterflies	
Jul-Aug	full sun	sandy	bees	
Jun-Oct	full sun	silty to sandy, well drained	bees, bumblebees	
Mar-Jun	full sun	gravelly or rocky alluvium	moths, hawkmoths, hummingbirds	
May-Jul	full sun	rocky, well drained	hummingbirds	
Jun-Sep	full sun to partial shade	various but well drained	hummingbirds	

### HABITAT HINTS

### FOR THE CHIHUAHUAN DESERT PROVINCE

HA	HABITAT REQUIREMENTS FOR BEE-POLLINATED GARDEN FLOWERS AND CROPS										
	Bumble	Digger	Lg Carpenter	Sm Carpenter	Squash/ Gourd	Leafcutter	Mason	Sweat	Plasterer	Yellow- faced	Andrenid
	FLOWERS										
Catalpa			х								
Catnip	х	х					х				
Clover		х									х
Columbine	х										
Cow parsley										х	
Goldenrod	Х	х				Х		х			
Impatiens	Х										
Irises	х		Х								
Lavender	Х	х	Х			Х					
Milkwort								х			
Morning glory				Х							
Penstemon	Х	х					х				
Passion flowers			Х								
Phacelia	Х	х		Х		Х	х	х	Х		х
Potentilla										х	
Rose	х		Х				х	х		х	
Salvia	х	Х	Х			Х	Х				
Saxifrages								х		х	
Sorrel				Х							
Sunflowers	Х	х	Х	Х		Х		х	Х		х
Violet								х			х
Wild Mustard		Х							Х		
Willow catkins									Х		х
					CROPS						
Almond	х						х				х
Apple							х				
Blueberry	х	х									х
Cherry							Х				Х
Eggplant	х		х					Х			
gooseberry	х										х
Legumes	х	Х				Х		Х			
Water melon	х							Х			
Squash/ Pumpkins/ Gourds			х		Х						
Tomatoes	х	Х	х					Х			
Thyme	Х	х					х	х		Х	



#### HABITAT AND NESTING REQUIREMENTS:

#### **Bumble Bees:**

Abandoned mouse nests, other rodent burrows, upside down flower pots, under boards, and other human-made cavities. Colonies are founded by a queen in the spring and don't die out in the fall. New queens mate then and overwinter in a sort of hibernation. Bumble bees are usually active during the morning hours and forage at colder temperatures than honey bees, even flying in light rain.

#### Large carpenter bees:

Soft dead wood, poplar, cottonwood or willow trunks and limbs, structural timbers including redwood. Depending on the species, there may be one or two brood cycles per year. These bees can be active all day even in the hottest weather.

#### **Digger bees:**

Sandy soil, compacted soils, bank sides. Anthophorid bees (now in the Apidae) are usually active in the morning hours, but can be seen at other times.

#### Small carpenter bees:

Pithy stems including roses and blackberry canes. These bees are more active in the morning but can be found at other times.

#### Squash and Gourd bees:

Sandy soil, may nest in gardens (where pumpkins, squash and gourds are grown) or pathways. These bees are early risers and can be found in pumpkin patches before dawn. Males often sleep in the wilted flowers.

#### Leafcutter bees:

Pre-existing circular tunnels of various diameters in dead but sound wood created by emerging beetles, some nest in the ground. Leave dead limbs and trees to support not just pollinators but other wildlife. Leafcutter bees can be seen foraging throughout the day even in hot weather.

#### Mason bees:

Pre-existing tunnels, various diameters in dead wood made by emerging beetles, or human-made nesting substrates, drilled wood boards, paper soda straws inserted into cans attached to buildings. Mason bees are generally more active in the morning hours.

#### Sweat bees:

Bare ground, compacted soil, sunny areas not covered by vegetation. Like most bees, sweat bees forage for pollen earlier in the morning and then for nectar later.

#### Plasterer or cellophane bees:

Bare ground, banks or cliffs. Colletid bees can be active in the morning or later in the day.

#### Yellow-faced bees:

In dead stems. These bees are more active during morning hours.

#### Andrenid bees:

Sunny, bare ground, sand soil, under leaf litter or in soil in banksides and cliffs. These generally spring-active bees are most commonly seen on flowers during the morning when pollen and nectar resources are abundant.

"MONARCH BUTTERFLIES NEVER FAIL TO CATCH THE VISITOR'S EYE AND ALWAYS LEAD TO A TEACHABLE MOMENT."

-- LOGAN LEE, PRAIRIE SUPERVISOR MIDEWIN NATIONAL TALLGRASS PRAIRIE

### A BASIC CHECKLIST

### BECOME FAMILIAR WITH POLLINATORS IN YOUR LANDSCAPE.

- 🕷 Watch for activity throughout the day and the seasons.
- Keep a simple notebook of when and what comes to your garden. NOTE: It is not necessary to identify each species when you first get started. Simply note if it is a bee that likes the yellow flower that blooms in the fall.
- Consult a local field guide or web site when you are ready to learn more details.

# ADD NATIVE PLANTS TO ATTRACT MORE NATIVE POLLINATORS.

- 🕷 List the plants you currently have in your landscape.
- Determine when you need additional flowers to provide nectar and pollen throughout the growing season.
- X Add plants that provide additional seasons of bloom, create variable heights for shelter, and attract the types of pollinators you want.
- Don't forget to include host plants that provide food and shelter for larval development.
- Contact your local native plant society or extension agent for more help.

### USE POLLINATOR FRIENDLY LANDSCAPE PRACTICES TO SUPPORT THE POLLINATORS YOU ATTRACT.

- **W** Use Integrated Pest Management Practices to address pest concerns.
- Tolerate a little mess leave dead snags and leaf litter, keep areas bare for ground nesting insects, and leave some weeds that provide food for pollinators.
- **%** Provide safe access to clean water.

### NOTICE THE CHANGES THAT YOU HAVE HELPED TO CREATE!



Many books, websites, and people were consulted to gather information for this guide. Use this list as a starting point to learn more about pollinators and plants in your area.

#### **BAILEY'S ECOREGION MAPS**

USDA Forest Service fs.fed.us/land/ecosysmgmt/ecoreg1\_ home.html

#### POLLINATION/POLLINATORS

**Pollinator Partnership** pollinator.org

North American Pollinator Protection Campaign nappc.org

**Bee Friendly Gardening** pollinator.org/bfg

Natural Resources Conservation Service nrcs.usda.gov

USDA Forest Service fs.fed.us/wildflowers/pollinators/

Wild Farm Alliance wildfarmalliance.org

Xerces Society Pollinator Program xerces.org

Illinois Natural History Survey inhs.uiuc.edu

**The Forgotten Pollinators** Buchmann, S.L. and G.P. Nabhan. 1997. Island Press: Washington, DC.

Status of Pollinators in North America 2007. The National Academies Press: Washington, DC.

#### NATIVE PLANTS/GARDENING

Plant Conservation Alliance nps.gov/plants

Seeds of Success nps.gov/plants/sos

Lady Bird Johnson Wildflower Center wildflower.org/plants/

USDA Hardiness Zone Map usna.usda/Hardzone/

U.S. National Arboretum usna.usda.gov/Hardzone/ushzmap. html

USDA, NRCS. 2007. The PLANTS Database plants.usda.gov

#### **NATIVE BEES**

Alternative Pollinators: Native Bees National Sustainable Information Service by Lane Greer, NCAT Agriculture Specialist, Published 1999, ATTRA Publication #IP126 attra.ncat.org/attra-pub/nativebee. html

Plants Attractive to Native Bees Agriculture Research Service ars.usda.gov/Research/docs. htm?docid=12052

**Bees of the World** Christopher O'Toole and Anthony Raw. 1999. Blandford. London, UK.

#### **BUTTERFLIES AND MOTHS**

Butterflies and Moths of North America. Opler, Paul A., Harry Pavulaan, Ray E. Stanford, Michael Pogue, coordinators. 2006. butterfliesandmoths.org/

**Butterflies of North America** Jim Brock and Kenn Kaufman. 2003. Houghton Mifflin. New York, NY.

North American Butterfly Association naba.org

### **FEEDBACK**

We need your help to create better guides for other parts of North America. Please e-mail your input to **feedback@pollinator.org** or fax to **415-362-3070**.

How will you use this guide?

- Do you find the directions clear? If not, please tell us what is unclear.
- ✗ Is there any information you feel is missing from the guide?

**%** Any other comments?

THANK YOU FOR TAKING THE TIME TO HELP!



NAPPC





Plant Conservation Alliance











RESEARCH AND WRITING:

#### ELIZABETH L. LEY STEPHEN BUCHMANN, PH.D. CHARLES B. MCDONALD KATHERINE MCGUIRE

EDITORIAL:

#### LAURIE DAVIES ADAMS LARRY STRITCH, PH.D.

PRODUCTION SUPERVISION:

KATHERINE MCGUIRE

#### DESIGN:

#### MARGUERITE MEYER

#### CONCEPT REVIEW:

American Farm Bureau Federation, Ron Gaskell
Bureau of Land Management, Peggy Olwell, Carol Spurrier, Mary Byrne, Mary Tisdale, Elizabeth Wooster
National Garden Association, Susanne DeJohn
Plant Conservation Alliance – Edward Fletcher, Jean Giblette, Mary Ann Lawler, Ron Smith
Smithsonian Institute, Department of Botany, Gary Krupnick, Ph.D.
USDA - CSREES, Greg Crosby, Ph.D., Leslie Gilbert, Ph.D.
USDA - Forest Service, David Pivorunas, Larry Stritch, Ph.D.
USDA - Natural Resource Conservation Service, Doug Holy, Hilda Diaz-Soltero
USDOI - US Fish and Wildlife Service, Karen Anderson, Don MacLean, Patricia DeAngelis, Ph.D.
USGS - Steve Hilburger, Elizabeth Sellers

PHOTO CONTRIBUTER:

Stephen Buchmann

ILLUSTRATIONS:

Carolyn Vibbert

For a copy of this brochure, or for another region, visit pollinator.org

Pollinator Partnership/North American Pollinator Protection Campaign pollinator.org 🌮 nappc.org 🌮 Email: info@pollinator.org