

SELECTING
PLANTS
FOR
POLLINATORS



A REGIONAL GUIDE FOR FARMERS, LAND MANAGERS, AND GARDENERS IN THE

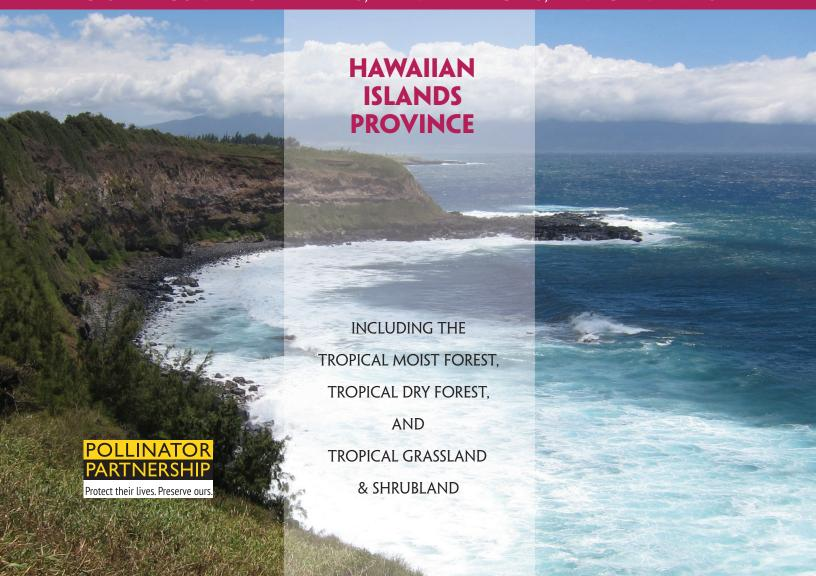


TABLE OF CONTENTS

WHY SUPPORT POLLINATORS?	4
GETTING STARTED	
HAWAIIAN ISLANDS PROVINCE	(
MEET THE POLLINATORS	
PLANT TRAITS	10
DEVELOPING PLANTINGS	12
FARMS	13
PUBLIC LANDS	14
HOME LANDSCAPES	15
BLOOM PERIODS	16
PLANTS THAT ATTRACT POLLINATORS	18
HABITAT HINTS	20
CHECKLIST	22
RESOURCES AND FEEDBACK	23

This is one of several guides for different regions in the United States. We welcome your feedback to assist us in making future guides useful. Please contact us at

feedback@pollinator.org

Cover photos: Butterfly & Eleilei Bay courtesy Karl Magnacca, Kauai mountains and taro fields courtesy Lauren Rusert.

SELECTING PLANTS FOR POLLINATORS

A REGIONAL GUIDE FOR FARMERS, LAND MANAGERS, AND GARDENERS

IN THE ECOLOGICAL REGION OF THE

HAWAIIAN ISLANDS PROVINCE

INCLUDING THE

TROPICAL MOIST FOREST,

TROPICAL DRY FOREST,

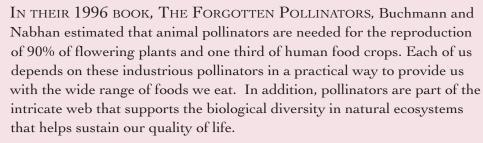
AND

TROPICAL GRASSLAND & SHRUBLAND

A NAPPC AND POLLINATOR PARTNERSHIP PUBLICATION

This guide was funded by Robert Batinovich, the Greene Family, Ruth and Chuck Adams, and the Hawaii Department of Agriculture with oversight by Pollinator Partnership (pollinator.org), in support of the North American Pollinator Protection Campaign (NAPPC–nappc.org).

WHY SUPPORT POLLINATORS?



Abundant and healthy populations of pollinators can improve fruit set and quality, and increase fruit size. In farming situations this increases production per acre. In the wild, biodiversity increases and wildlife food sources increase.

Macadamia nuts, avocados, watermelon, guava, and coffee are some of the crops that rely on honey bees and native bees for pollination. Domestic honey bees pollinate approximately \$10 billion worth of crops in the U.S. each year.

Unfortunately, the numbers of both native pollinators and domesticated bee populations are declining. They are threatened by habitat loss, disease, and the excessive and inappropriate use of pesticides. In the Hawaiian Islands, habitat loss has already extinguished many native pollinators, and many more are now endangered by continuing loss of habitat and spread of disease. The loss of commercial bees to Colony Collapse Disorder (CCD), although not documented in Hawai'i, has highlighted how severe the issues of proper hive management are to reduce stresses caused by disease, pesticide use, insufficient nutrition, and transportation practices. Recent introduction to Hawaii of honey bee pests led to a widespread decline in their feral and managed populations. Currently, the pollination services that the commercial beekeeping industry provides are receiving much needed research and conservation resources.

It is imperative that we take immediate steps to help pollinator populations thrive. The beauty of the situation is that by supporting pollinators' need for habitat, we support our own needs for food and support diversity in the natural world.

Thank you for taking time to consult this guide. By adding plants to your landscape that provide food and shelter for pollinators throughout their active seasons and by adopting pollinator friendly landscape practices, you can make a difference to both the pollinators and the people that rely on them.

FLOWERING PLANTS

ACROSS WILD, FARMED

AND EVEN URBAN

LANDSCAPES ACTUALLY

FEED THE TERRESTRIAL

WORLD, AND

POLLINATORS ARE THE

GREAT CONNECTORS

WHO ENABLE THIS GIANT

FOOD SYSTEM TO WORK

FOR ALL WHO EAT...

197

INCLUDING US.

-- ROGER LANG, CHAIRMAN, POLLINATOR PARTNERSHIP

Kelly Bills Executive Director Pollinator Partnership

GETTING STARTED



THIS REGIONAL GUIDE IS just one in a series of plant selection tools designed to provide information on how individuals can influence pollinator populations through choices they make when they farm a plot of ground, manage large tracts of public land, or plant a garden. Each of us can have a positive impact by providing the essential habitat requirements for pollinators including food, water, shelter, and enough space to allow pollinators to raise their young.

Pollinators travel through the landscape without regard to property ownership or state boundaries. We've chosen to use R.G. Bailey's classification system to identify the geographic focus of this guide and to underscore the connections between climate and vegetation types that affect the diversity of pollinators in the environment.

Bailey's Ecoregions of the United States, developed by the United States Forest Service, is a system created as a management tool and is used to predict responses to land management practices throughout large areas. This guide addresses pollinator-friendly land management practices in what is known as the Hawaiian Islands Province.

The Hawaiian Island Province comprises an area of 6,500 square miles with its topography varying greatly from the western sea-level plains to easterly mountainous terrain reaching heights of more than 13,000 feet.

The temperature in this province varies greatly by altitude, but maintains an average of 70-75° F year round. The climate also varies greatly by location—the windward sides of the islands experience heavy precipitation year round, while the leeward slopes are semiarid.

Hawaii is characterized by its tropical climate and volcanic history—all 9 islands are volcanoes at various stages of activity and decay. Due to its isolation and unique soil profile, the Hawaiian

Islands Province has a small but distinctive population of fauna. There are many native bird species, along with a few species of introduced mammals. The flora includes many endemic species, and major habitat types include shrublands, forests, bogs, and moss and lichen covered mountainsides and outcrops that vary according to elevation and wind exposure.

Long before there were homes, development, and invasive species in this area, the original, native vegetation provided continuous cover and adjacent feeding opportunities for wildlife, including pollinators. In choosing plants, aim to create habitat for pollinators that allow adequate food, shelter, and water sources. Most pollinators have very small home ranges. You can make a difference by understanding the vegetation patterns of the farm, forest, or neighbor's vard adjacent to you and by making planting choices that support the pollinators' need for food and shelter as they move through the landscape.

UNDERSTANDING

THE HAWAIIAN ISLANDS PROVINCE



Photo courtesy Colleen Kwong

- This region is designated M423 in the Baileys' Ecosystem Provinces. To see a map of the provinces go to: fs.fed.us/rm/ecoregions/products/map-ecoregions-united-states/.
- Not sure about which bioregion you live or work in? Go to pollinator.org and click on Ecoregion Locator for help.
- **%** The Hawaiian Islands region covers 6,500 square miles.
- **%** Primarily a hilly and mountainous region, all the islands are volcanoes in various stages of activity and decay.
- 🔀 Elevations ranging from sea level to higher than 13,000 feet.
- **%** Average annual temperature ranges from 70° to 75°F.
- **%** Year-round precipitation can reach averages of 200 inches.
- **%** USDA Hardiness Zones 9a-13a (2012 version).

CHARACTERISTICS

- The ohia tree, its accompanying ferns, and the koa tree predominate ecosystems unique to Hawaii's wet forests.
- Shrublands exist primarily on leeward mountainsides where rainfall is minimal.
- **%** Bogs are common at higher elevations with heavy rainfall.
- **%** Mosses and lichens survive even above the tree line, where frost is a frequent occurrence.
- **%** The volcanic islands' surfaces vary from deep Ultisols on the older islands to igneous rock on the youngest islands.





The Hawaiian Islands Province includes:

The Tropical Moist Forest, Tropical Dry Forest, and Tropical Grassland and Shrubland CREATING POLLINATOR HABITAT IS ONE PRACTICE WE MUST EMPLOY TO MITIGATE THE IMPACT OF NEW VIRAL AND PARASITIC PRESSURES ON HAWAII'S ENVIRONMENTALLY ISOLATED FERAL AND DOMESTICATED HONEY BEE POPULATIONS.

-- DAVE SCHELL, GM,
ISLAND PRINCESS MACADAMIA NUT COMPANY, KEA'AU, HAWAI'I,
OPERATIONS

MEET THE POLLINATORS



I'iwi bird

Photo courtesy Karl Magnacca



WHO ARE THE **POLLINATORS?**

BEES

Most of us are familiar with the colonies of honey bees that have been the workhorses of agricultural pollination for years in the United States. They were imported to Hawai'i from Europe about 150 years ago. Honey bees are well documented pollinators in the agricultural systems of the Hawaiian Islands Province. A wide range of crops including Macadamia nuts, watermelon, guava, and coffee all benefit from honey bee pollination. Honey bees have established themselves throughout the islands, visiting a wide range of plants.

Hawai'i has approximately 60 species of native bees all in the family Colletidae. They are known as yellow-faced bees and are in the genus Hylaeus. Yellow-faced bees are solitary, but some species nest gregariously, meaning a large number of bees will use the same nesting area. Unlike most other bees, yellow-faced bees carry pollen within their crop, rather than on the outside of their body. Although pollen still becomes attached there, yellow-faced bees are not very hairy. These native bees are short-tongued. Yellow-faced bees have been documented primarily visiting native community-dominant plants. A number of bees have been introduced to the Hawaiian Islands. These are the large and small carpenter bees (Apidae), leafcutter

bees (Megachilidae), and sweat bees (Halictidae). These introduced bees arrived accidentally, and are more likely to be seen in disturbed habitats or urbanized areas.

BUTTERFLIES

There are two native butterflies in Hawai'i, the King Kamehameha butterfly and the Koa butterfly (also known as the Hawaiian Blue). Both are beautiful and can be supported by planting host plants. The Kamehemeha butterfly's principal host plant is māmake (Pipturusalbida). Māmaki is also known as Hawaiian nettle, but don't worry it does not have stingers at all. Kamehameha caterpillars live inside the edges of the rolled up leaves. The host plant for the Koa butterfly is Koa (Acacia koa).

A diverse group of butterflies has been introduced (Monarchs, Admirals, Painted Ladies, etc.) and may be present in garden areas and woodland edges that provide bright flowers, water sources, and specific host plants. Numerous trees, shrubs, and herbaceous plants support these butterfly populations. Butterflies usually look for flowers that provide a good landing platform. Wet mud areas provide butterflies with both the moisture and minerals they need to stay healthy. Butterflies eat rotten fruit and even dung, so don't clean up all the messes in your garden!



MOTHS

While both are Lepidopterans, moths are most easily distinguished from butterflies by their antennae. Butterfly antennae are simple with a swelling at the end. Moth antennae differ from simple to featherlike, but never have a swelling at the tip. In addition, butterflies typically are active during the day; moths at night. Butterfly bodies are not very hairy, while moth bodies are quite hairy and stouter. Moths, generally less colorful than butterflies, also play a role in pollination.

In Hawai'i a number of moth pollinated plants have become rarer, and native pollinating sphinx moths have declined. The endemic Kaua'i Fabulous Green Sphinx is considered one of the rarest moths in the world. The 'aiea moth, once thought extinct, was rediscovered, and now receives federal protection. The 'aiea moth, also known as the Blackburn's sphinx moth, uses native 'aiea trees and shrubs (Nothocestrum spp.) for host plants. Hawai'i has both small and large native moths.

BEETLES

Over 30,000 species of beetles are found in the United States and many of them can be found on flower heads. Gardeners have yet to intentionally draw beetles to their gardens, possibly because beetle watching isn't as inspiring as butterfly or bird watching. Yet beetles do play a role in pollination. Some have a bad reputation

because they can leave a mess behind, damaging plant parts that they eat. Beetles are not as efficient as some pollinators. They wander between different species, often dropping pollen as they go.

Beetle pollinated plants tend to have flowers with their sexual organs exposed. The flowers may not be showy or fragrant. Although little is known about the beetle pollination in Hawai'i, many native plants exhibit characteristics suitable for beetles, and there are over 1,000 beetles endemic to the state. In Hawai'i, beetles are extremely diverse, and considered the dominant insects in most habitats. Hawai'i has endangered and threatened beetle species.

FLIES

It may be hard to imagine why one would want to attract flies to the garden. However, like beetles, the number of fly species and the fact that flies are generalist pollinators (visit many species of plants), should encourage us all to leave those flies alone and let them do their job as pollinators.

Recent research indicates that flies primarily pollinate small flowers that bloom under shade and in seasonally moist habitats. The National Research Council's *Status of Pollinators in North America* study states that flies are economically important as pollinators for a range of annual and bulbous ornamental flowers.

For Hawai'i, where cacao (the

source plant for chocolate), is grown commercially, an endemic fly (a tiny midge) pollinates the flowers. Flies are also known pollinators of Hawaiian crops like coffee and mangos.

BIRDS

Hawai'i is known for its unique birds. Man of these birds are pollinators of native Hawaiian plants. The i'iwi, the 'kohekohe, the 'amikihi, the 'apapane, and the i'iwi are just some examples of Hawaiian honeycreepers that regularly visit native flowers for nectar. These birds use their pointy bills and unique tongues to collect and feed on nectar, pollinating as they move from plant to plant with pollen on their beaks and feathers. Some Hawaiian birds have long, curved beaks which can uniquely draw nectar from curved, tubular flowers. Nectar has been found to comprise 75% of the diet of some Hawaiian honeycreepers.

Although one can accumulate a large list of birds seen in Hawai'i in a single year, many endemic birds have gone extinct. Many are also currently listed as threatened or endangered by the Endangered Species Act. Introduced mongooses and cats have reduced populations of many bird species, and introduced mosquitoes spread deadly avian malaria across Hawai'i, further devastating Hawai'i's native bird populations.

PLANT TRAITS



NOT ALL POLLINATORS ARE found in each North American province, and some are more important in different parts of the United States. Use this page as a resource to understand the plants and pollinators where you live.

Plants can be grouped together based on the similar characteristics of their flowers. These floral characteristics can be useful to predict the type of pollination method or animal that is most effective for that group of plants. This association between floral characteristics and pollination method is called a pollination syndrome.

The interactions of animal pollinators and plants have influenced the evolution of both groups of organisms. A mutualistic relationship between the pollinator and the plant species helps the pollinator find necessary pollen and nectar sources and helps the plant reproduce by ensuring that pollen is carried from one flower to another.

Plant			
Trait	Bats	Bees	Beetles
Color	Dull white, green or purple	Bright white, yellow, blue, or UV	Dull white or green
Nectar guides	Absent	Present	Absent
Odor	Strong musty; emitted at night	Fresh, mild, pleasant	None to strongly fruity or fetid
Nectar	Abundant; somewhat hidden	Usually present	Sometimes present; not hidden
Pollen	Ample	Limited; often sticky and scented	Ample
Flower Shape	Regular; bowl shaped – closed during day	Shallow; have landing platform; tubular	Large bowl-like, Magnolia

This chart and more information on pollinator syndromes can be found at:



AND THE POLLINATORS THEY ATTRACT

Pollinator

Birds	Butterflies	Flies	Moths	Wind
Scarlet, orange, red or white	Bright, including red and purple	Pale and dull to dark brown or purple; flecked with translucent patches	Pale and dull red, purple, pink or white	Dull green, brown, or colorless; petals absent or reduced
Absent	Present	Absent	Absent	Absent
None	Faint but fresh	Putrid	Strong sweet; emitted at night	None
Ample; deeply hidden	Ample; deeply hidden	Usually absent	Ample; deeply hidden	None
Modest	Limited	Modest in amount	Limited	Abundant; small, smooth, and not sticky
Large funnel like; cups, strong perch support	Narrow tube with spur; wide landing pad	Shallow; funnel like or complex and trap-like	Regular; tubular without a lip	Regular; small and stigmas exerted

http://fs.fed.us/wildflowers/pollinators/syndromes.shtml

DEVELOPING LAND SCAPE PLANTINGS THAT PROVIDE POLLINATOR HABITAT

WHETHER YOU ARE A FARMER of many acres, LAND manager of a large tract of land, or a gardener with a small lot, you can increase the number of pollinators in your area by making conscious choices to include plants that provide essential habitat for bees, butterflies, moths, beetles, and other pollinators.

FOOD:

Flowers provide nectar (high in sugar and necessary amino acids) and pollen (high in protein) to pollinators.

Fermenting fallen fruits also provide food for bees, beetles and butterflies.

Specific plants, known as host plants, are eaten by the larvae of pollinators such as butterflies.

- Plant in groups to increase pollination efficiency. If a pollinator can visit the same type of flower over and over, it doesn't have to relearn how to enter the flower and can transfer pollen to the same species, instead of squandering the pollen on unreceptive flowers.
- Plant with bloom season in mind, providing food year round (see Bloom Periods pp. 16-17).
- Plant a diversity of plants to support a variety of pollinators. Flowers of different color, fragrance, and season of bloom on plants of different heights will attract different pollinator species and provide pollen and nectar throughout the seasons.
- Many herbs and annuals, although not native, are very good for pollinators. Mint, sage,

basil, rosemary, oregano, lavender, garlic, and chives area just a few herbs that can be planted. Old fashioned zinnias, cosmos, and single sunflowers support bees and butterflies.

• Learn and utilize Integrated Pest Management (IPM) practices to address pest concerns. Minimize or eliminate the use of pesticides.

SHELTER:

Pollinators need protection from severe weather and from predators as well as sites for nesting and roosting.

- Incorporate different canopy layers in the landscape by planting trees, shrubs, and different-sized perennial plants.
- Leave dead snags for nesting sites of bees, and other dead plants and leaf litter for shelter. Take care to remove dead tree ferns because of the direct connection they have with increasing populations of mosquitoes that spread avian malaria.
- Build bee boxes to encourage solitary, non-aggressive bees to nest on your property.
- Leave some areas of soil uncovered to provide ground nesting pollinators easy access to underground tunnels.
- Group plantings so that pollinators can move safely through the landscape protected from predators.
- Include plants that are needed by butterflies during their larval development.

WATER:

A clean, reliable source of water is essential to pollinators.

- Because endemic bird pollinators are threatened by mosquito borne avian malaria, when providing water ensure mosquitoes do not have access for egg-laying. To supply bees and butterflies with water try using a hummingbird feeder fitted only with water.
- Ensure the water sources have a shallow or sloping side so the pollinators can easily approach the water without drowning.

Your current landscape probably includes many of these elements. Observe wildlife activity in your farm fields, woodlands, and gardens to determine what actions you can take to encourage other pollinators to feed and nest. Evaluate the placement of individual plants and water sources and use your knowledge of specific pollinator needs to guide your choice and placement of additional plants and other habitat elements. Minor changes by many individuals can positively impact the pollinator populations in your area. Watch for - and enjoy - the changes in your landscape!

• CAUTION: Remember that pesticides are largely toxic to pollinators. Extreme caution is warranted if you choose to use any pesticide. Strategically apply pesticides only for problematic target species. Read the label. Look for bee caution statements.





Macadamia nuts, watermelon, guava, and coffee are a few of the

crops are not in flower.

food crops in the Hawaiian Islands Province that will benefit from strong local pollinator populations that boost pollination efficiency. Incorporate different plants throughout the farm that provide food for pollinators when targeted

Farmers have many opportunities to incorporate pollinator-friendly land management practices on their land which will benefit the farmer in achieving his or her production goals:

- Manage the use of pesticides to reduce the impact on native pollinators. Spray when bees aren't active (just after dawn) and choose targeted ingredients.
- Carefully consider the use of herbicides.

- Minimize tillage to protect ground nesting pollinators.
- Ensure water sources scattered throughout the landscape do not harbor mosquitoes.
- Choose a variety of native plants to act as windbreaks, riparian buffers, and field borders throughout the farm to provide food for pollinators.
- Plant unused areas of the farm with temporary cover crops that can provide food or with a variety of trees, shrubs, and flowers that provide both food and shelter for pollinators.
- Check with your local Natural Resources Conservation Service (NRCS) office to see what technical and financial support might be available to assist you in your effort to provide nectar, pollen, and larval food sources for pollinators on your farm.

ADDING NATIVE
PLANTINGS TO
IMPROVE POLLINATOR
HABITAT MAKES
SENSE IN ADVANCING
OUR FAMILY FARM'S
CONSERVATION AND
ECONOMIC OBJECTIVES,
ENHANCING
BENEFICIAL WILDLIFE
AND IMPROVING
POLLINATION IN
OUR ORCHARD AND
'''
GARDEN.

--LEE MCDANIEL, FARMER AND PRESIDENT, NATIONAL ASSOCIATION OF CONSERVATION DISTRICTS



Photo Danielle Downey

PUBLIC LANDS

"HAWAII'S ISOLATION
HAS FOSTERED
UNIQUE ECOSYSTEMS.
POLLINATOR
CONSERVATION
SUPPORTS THESE
THREATENED
COMMUNITIES AND
IS ALSO INTEGRAL TO
FOOD SECURITY, AN
IMPORTANT ISLAND
CONSIDERATION."

-DANIELLE DOWNEY,
APICULTURE SPECIALIST,
HAWAI'I DEPARTMENT OF
AGRICULTURE



PUBLIC LANDS ARE MAINTAINED for specific reasons ranging from high impact recreation to conservation. In the Hawaiian Islands Province non-native plants modify and destroy natural habitats of native pollinators. Native plant communities are also threatened by landscape change, logging, and intensive grazing. Many ecosystems have been destroyed or modified to allow for the expansion of development, especially within the tourism industry. This includes the alteration of watersheds and other natural areas to allow for roads, buildings, marinas, and man-made landscapes. Because they are diminished, shady native forests, native grasses, and other ecosystems are especially important to maintain. Less disturbed natural areas can be augmented with plantings of native plant species. Existing plantings around buildings and parking areas should be evaluated to determine if pollinator-friendly plants can be substituted or added to attract and support pollinators. Public

land managers have a unique opportunity to use their plantings as an education tool to help others understand the importance of pollinators in the environment through signs, brochures, and public programs.

In an effort to increase populations of pollinators the land manager can:

- Inventory and become knowledgeable of local pollinators.
- Provide connectivity between vegetation areas by creating corridors of perennials, shrubs, and trees that provide pollinators shelter and food as they move through the landscape.
- Maintain a minimum of lawn areas that support recreational needs.
- Restrict the use of pesticides and herbicides.
- Maintain natural meadows and openings that provide habitats for sun-loving wildflowers and grasses.
- Remove invasive species and encroaching shrubs and trees.





A GARDEN IS ONLY AS RICH AND BEAUTIFUL AS THE **INTEGRAL HEALTH** OF THE SYSTEM: **POLLINATORS ARE ESSENTIAL TO** THE SYSTEM - MAKE YOUR HOME THEIR HOME.

-- DERRY MACBRIDE NATIONAL AFFAIRS AND LEGISLATION CHAIRWOMAN. GARDEN CLUB OF AMERICA

Gardeners have a wide array of plants to use in their gardens. Native plants, and plants developed by professional and amateur breeders can be found in garden centers, in catalogs, and on web-sites. Use your knowledge of pollinator needs to guide your choices.

- Choose a variety of plants that will provide nectar and pollen throughout the growing season.
- Resist the urge to have a totally manicured lawn and garden. Leave bare ground for ground nesting bees. Leave areas of dead wood and leaf litter for other insects.
- Strive to eliminate the use of all pesticides.
- Find local resources to help you in your efforts. Contact your local county extension agent or native plant society. Visit your regional botanic gardens and arboreta.

The scale of your plantings will vary but it is important to remember that you are trying to provide connectivity to the landscape adjacent to your property. Don't just look within your property boundaries. If your neighbor's property provides an essential element, such as water, which can be utilized by pollinators visiting your land, you may be able to devote more space to habitat elements that are missing nearby.

It is best to use native plants which have evolved to support the needs of specific native pollinators. Some pollinators, however, are generalists and visit many different plants, both native and non-native. Be sure that any non-native plants you choose to use are not invasive. Remember that specialized cultivars sometimes aren't used by pollinators. Flowers that have been drastically altered, such as those that are double or a completely different color than the wild species, often prevent pollinators from finding and feeding on the flowers. In addition, some altered plants don't contain the same nectar and pollen resources that attract pollinators to the wild types.

• CAUTION: Take time to evaluate the source of your plant material. You want to ensure you get plants that are healthy and correctly identified. Your local native plant society can help you make informed decisions when searching for plants.







The following chart lists plants that attract pollinators, are native to the Hawaiian Islands, and are available for purchase in the nursery trade. Not every plant listed is native to every Hawaiian Island, so try to select plants native to where they will be planted. This is not an exhaustive list, but provides guidance on where to start. Annuals, herbs, and cover crops provide food and shelter for pollinators, too. Unlike our other ecoregional planting guides, this particular guide includes plants that are rare, threatened, or endangered. Before purchasing plants, check for the official Department of Land and Natural resources tag that certifies that plants were collected and propagated legally.

Scientific Name	Hawaiian Name/ Common Name	Habit	Flower Color	Height (in feet)	Perennation and Bloom Period	Sun	Soil	Elevation (in feet)	Pollinators
Forbs									
Argemone glauca	Pua kala	Forb	White and Yellow	2-6′	Perennial	Full Sun	Well Drained	0-6200	bees, wasps
Astelia menziesiana	Pua'akuhinia	Forb	Purple, Red, White, and Yellow	1-6′	Perennial, April-June	Partial Sun - Shade	Well Drained	High wet forests only 2000-7000	bees, flies
Bacopa monnieri	'Ae'ae	Forb	Pink, Purple, and White	<1′	Perennial, Year Round	Full Sun – Partial Shade	Moist	0-300	bees, flies
Bidens hawaiensis	Kō'oko'olau	Forb/Subshrub	Yellow	2-6′	Perennial, Year Round	Full Sun	Moist	1600-4600	bees, flies (Bombilid bee flies)
Bidens torta	Kō'oko'olau	Forb/Subshrub	Yellow	4-10'	Perennial	Full Sun	Well Drained to Moist	650-4000	bees, flies (Bombilid bee flies)
Dianella sandwicensis	Uki'uki	Forb	Light Blue to White	1-3′	Perennial, Year Round	Full Sun – Partial Shade	Dry to Moist	400-7000	bees, beetles
Heliotropium anomalum	Hinahina kū kahakai	Forb/Subshrub	Light Purple to White	<2'	Perennial, Year Round	Full Sun	Well Drained	Coastal	bees (small carpenter), small butterflies (skippers)
Heliotropium curassavicum	Kipukai	Forb/Subshrub	Light Purple/Light Yellow to White	<2'	Annual or Perennial, Year Round	Full Sun	Well Drained	<6800	bees
Lipochaeta integrifolia (Melanthera integrifolia)	Nehe	Forb/Subshrub	Yellow	< 1'	Perennial, Year Round	Full Sun – Partial Sun	Well Drained	<150	bees
Lobelia hypoleuca	'Õpelu	Forb	Blue-Purple	6-12'	Perennial	Full Sun – Partial Shade	Dry-Moist	2000-5000	bees (with a long tongue), moths butterflies
Phyllostegia macrophylla	Large leaved mint	Forb	White	3	Perennial	Shade	Well Drained - Moist	2400-4000′	bees, flies
Phytolacca sandwicensis	Pōpolo-ku-mai	Forb	Pink, White	2-10+'	Perennial	Partial Sun	Well Drained- Wet, Moist	2200-6500	flies
Portulaca lutea	'lhi	Forb	Yellow	1′	Perennial, July- November	Full Sun	Well Drained	0-130	bees, flower flies
Portulaca molokiniensis	'lhi	Forb	Yellow	1-1.5′	Perennial, Year Round	Full Sun	Well Drained	0-1000	bees, flower flies
Portulaca sclerocarpa	Ihi makole	Forb	White - Pink	>1′	Perennial, Year Round	Full Sun – Partial Sun	Well Drained	3300-5300	bees, flower flies
Portulaca villosa	'lhi	Forb	White	1-2.5′	Perennial, Year Round	Full Sun	Well Drained	0-2000	bees, flower flies
Scaevola coriacea	Naupaka	Forb/Subshrub	White	<2'	Perennial, Year Round	Full Sun	Well Drained	0-150	bees, flies, moths (with a long tongue)
Sesuvium portulacastrum	'Ākulikuli	Forb	Pink	<1′	Perennial, Year Round	Full Sun	Well Drained to Wet	0-150	bees, flies
Waltheria indica	`Uha-loa	Forb/Subshrub	Yellow	Up to 6'	Perennial	Full Sun	Well Drained to Moist	0-4000	bees, butterflies
				Vii	nes				
Bidens cosmoides	Kōʻokoʻolau	Vine/Forb	Yellow	Vine	Perennial, Year Round	Full Sun – Partial Sun	Moist	High elevation	birds, flies (bee flies), bees

(continued on page 17)







Scientific Name	Hawaiian Name/ Common Name	Habit	Flower Color	Height (in feet)	Perennation and Bloom Period	Sun	Soil	Elevation (in feet)	Pollinators
Canavalia galeata	Puakauhi	Vine/Forb	Pink-Purple	Vine	Perennial	Partial Sun	Moist	600-2600	bees
Canavalia hawaiiensis	Puakauhi	Vine/Forb	Pink-Purple	Vine	Perennial	Full Sun — Partial Sun	Moist	0-1000	bees
Canavalia kauaiensis	Awikiwiki	Vine/Forb	Pink	Vine	Perennial	Filtered	Well Drained - Moist	600 - 2600	bees
Canavalia pubescens	'Āwikiwiki	Vine/Forb	Pink-Purple	Vine	Perennial, Year Round	Full Sun — Partial Sun	Well Drained	0-2000	bees
Freycinetia arborea	`le`ie	Vine/Forb	Orange	Vine	Perennial, Year Round	Full Sun — Partial Sun	Well Drained - Moist	1000-5000	birds, bees, wasps, beetles
Ipomoea pes-caprae	Põhuehue	Vine/Forb	Purple	Vine	Perennial, Year Round	Full Sun	Well Drained	0-2000	bees , flies
Jacquemontia ovalifolia	Pa'uohi'iaka	Vine/Forb	Blue-White	Vine	Perennial, Year Round	Full Sun — Partial Sun	Well Drained	0-100	bees, flies
Smilax melastomifolia	Hoi	Vine/Forb	White	Vine	Perennial	Shade	Well Drained - Wet	600-6800	bees, flies, moths
Vigna marina	mohihihi	Vine/Forb	Yellow	Vine	Perennial, Sporatic	Full Sun – Partial Sun	Well Drained	0-1000	bees
				Trees an	d Shrubs				
Abutilon eremitopetalum	Hidden-petaled abutilon	Shrub	Green-Red	2'-10'	Perennial, February	Full Sun — Partial Sun	Well Drained	700-1700	bees, birds, butterflies
Abutilon menziesii	Ko'oloa 'ula	Shrub	Pink-Red/Yellow	2'-10'	Perennial, Year Round	Full Sun — Partial Sun	Well Drained	650-1700	birds, butterflies, bees
Acacia koa	Koa	Tree	Yellow	15'- > 50'	Perennial, January- March	Full Sun - Partial Sun	Well Drained	200-6500	bees, flies
Acacia koaia	Koai'a	Tree	Yellow	76′-96′	Perennial, January- March	Full Sun - Partial Sun	Well Drained	150-4000	bees, flies
Alyxia stellata	Maile	Shrub/Vine	Green-White/ Yellow	2′-10′	Perennial, Fall, Winter	Full Sun – Partial Sun	Well Drained- Moist	150-5000	moths, bees
Antidesma platyphyllum	Ha'āmaile	Shrub/Tree	Green-White	15′-50′	Perennial, June- October	Partial Sun	Well Drained- Moist	1500-4000	bees, flies
Antidesma pulvinatum	Ha'āmaile	Tree	Cream	15′-50′	Perennial, February- October	Full Sun – Partial Sun	Well Drained-Dry, Wet	0-5000	bees, flies
Artemisia mauiensis	'Āhinahina	Shrub/Subshrub	Brown	2′-6′	Perennial	Full Sun — Partial Sun	Well Drained	6200-7500	bees, flies, butterflies, moths
Brighamia insignis	Ālula	Shrub	Yellow	2′-15′	Perennial, September- October	Full Sun – Partial Sun	Well Drained	0-1300	moths
Broussaisia arguta	Kanawao	Shrub/Tree	Cream-Blue-Pink	6′-19′	Perennial	Partial Sun	Well Drained- Moist	1000-6000	bees, flies, wasps, moths
Caesalpinia kavaiensis	'Uhi'uhi	Tree	Pink-Red	10'-30'	Perennial, Year Round	Full Sun	Well Drained	250-3000	bees, moths
Capparis sandwichiana	Maiapilo	Shrub	White	2′-10′	Perennial, Spring- Summer	Full Sun	Well Drained	0-325	moths, bees
Cheirodendron trigynum	'Ōlapa	Tree	Purple	19'-57'	Perennial	Shade	Well Drained to Wet	1600-7000	birds, bees
Claoxylon sandwicense	Luakea	Shrub	White- Pale Green	up to 8.5'	Perennial	Partial Sun – Partial Shade	Well Drained	Dry and mesic forests	bees, birds
Clermontia hawaiiensis	`Ōhā-wai-nui	Shrub	Green-White	2'-10'	Perennial, Feburary- March and June-July	Partial Sun – Partial Shade	Moist	1000-5000	bees, birds, beetles
Clermontia montis-loa	`Ōhā-wai	Shrub	Pink-Purple	6-15'	Perennial, Year Round	Full Sun – Partial Shade	Well Drained - Moist	2500-6000	bees, birds, beetles
Clermontia parviflora	`Õhā-wai	Shrub	Green-Purple- White	15′-30′	Perennial	Partial Sun	Well Drained- Moist	400-4600	bees, birds, beetles
Coprosma ernodeoides	'Aiakanēnē	Shrub	Cream-Yellow	2′-6′	Perennial, Spring-Summer	Full Sun – Partial Sun	Well Drained	4000-8500	wind pollinated (bees and moths will visit)
Coprosma pubens	pilo	Tree	White	10-30′	Perennial	Full Sun – Filtered Sun	Well Drained - Wet	1200-6200	wind pollinated (bees and moths will visit)

(continued on page 18)

PLANTS THAT ATTRACT POLLINATORS

IN THE HAWAIIAN ISLANDS PROVINC

Scientific Name	Hawaiian Name/ Common Name	Habit	Flower Color	Height (in feet)	Perennation and Bloom Period	Sun	Soil	Elevation (in feet)	Pollinators
Cyrtandra platyphylla	`Llihia	Shrub	White	3′	Perennial	Shade	Well Drained - Moist	1200-4500	flies
Delissea rhytidosperma	Kaua'i delissea	Shrub	Green-White	2-10′	Perennial, June-December	Partial Sun	Well Drained- Moist	980-3300	bird, moths, bees
Diospyros hillebrandii	Ēlama	Tree	Cream	15-50′	Perennial	Partial Sun – Shade	Well Drained	490-2500	bees, flies
Diospyros sandwicensis	Lama	Tree	White	6-35′	Perennial, Year Round	Full Sun — Partial Sun	Well Drained	0-4000	bees, flies
Erythrina sandwicensis	Wiliwili	Tree	Orange-White- Yellow	15-50′	Perennial, Spring-Summer	Full Sun	Well Drained	0-1950	birds, butterflies, moths, bees
Euphorbia celastroides var. kaenana	'Akoko	Shrub/Tree	Brown/White	2-6′	Perennial, Year Round	Full Sun	Well Drained	0-1000	bees, flies, moths
Gardenia brighamii	Nā'ū	Shrub/Tree	White	6-30′	Perennial, Year Round	Full Sun	Well Drained	1100-1700	moths, bees
Gossypium tomentosum	Ma'o	Shrub	Yellow	2-6′	Perennial, Year Round	Full Sun	Well Drained	<400	bees, moths, butterflies
Hibiscus arnottianus	Koki'o ke'oke'o	Shrub/Tree	White	10-50′	Perennial, Year Round	Full Sun – Partial Sun	Well Drained- Moist	390-2500	bird, moths, bees
Hibiscus brackenridgei	Ma'o hau hele	Shrub/Tree	Yellow	2-10′	Perennial, February- May	Full Sun – Partial Sun	Well Drained	400-2600	bird, moths, bees
Hibiscus clayi	Koki'o 'ula	Shrub/Tree	Red	10-30′	Perennial, Year Round	Full Sun – Partial Sun	Well Drained	150-2000	bird, moths, bees
Hibiscus kokio	Koki'o	Shrub/Tree	Red, Orange, Yellow	2-50′	Perennial, Year Round	Full Sun – Partial Sun	Well Drained	500-3000	bird, moths, bees
Hibiscus waimeae	Koki'o ke'oke'o	Shrub/Tree	White	10-50′	Perennial, Year Round	Full Sun – Partial Sun	Well Drained	2000-3000	bird, moths, bees
llex anomala	Kāwa'u	Shrub/Tree	White	10-50′	Perennial	Full Sun – Partial Sun	Well Drained- Moist	2000-4500	bees, flies
Kadua affinis	Manono	Tree/Shrub/Vine	Green, Purple	6-30′	Perennial	Partial Sun	Well Drained- Moist	850-6690	moths
Metrosideros polymorpha	'Õhi'a lehua	Shrub/Tree	Red, Pink, Orange, Yellow	2-50+'	Perennial, Year Round	Full Sun – Partial Sun	Well Drained Dry and Moist	0 - 7200+	bird, wasp, bees
Myoporum sandwicense	Naio	Shrub/Tree	White-Pink	2-50+'	Perennial, Year Round	Full Sun	Well Drained	0 - 7700+	flies, bees
Myrsine lessertiana	Kõlea lau nui	Shrub/Tree	Pink-Purple	15-30′	Perennial, Year Round	Full Sun – Partial Sun	Well Drained	700-7200+	moths, flies, bees
Myrsine sandwicensis	Kõlea	Shrub/Tree	Pink	13-25′	Perennial	Full Sun – Partial Sun	Well Drained - Moist/Wet	1000-4800	birds, bees, flies
Nesoluma polynesicum (Sideroxylon polynesicum)	Keahi	Shrub/Tree	Green-White	6-50′	Perennial, May-September	Full Sun – Partial Sun	Well Drained	425-2100	flies, moths, bees
Nestegis sandwicensis	Olopua	Shrub/Tree	White, Yellow	30-50+'	Perennial	Full Sun – Partial Sun	Well Drained	100-4265	bees, flies
Ochrosia compta	Hōlei	Tree	White	15-50′	Perennial, Year Round	Full Sun – Partial Sun	Well Drained	975-1625	moths
Osteomeles anthyllidifolia	′Ūlei	Shrub	White	2-30′	Perennial, Spring, Winter	Full Sun – Partial Sun	Well Drained	0-7600	bees, flies
Perrottetia sandwicensis	Olomea	Shrub/Tree	Red	6-50′	Perennial, Year Round	Partial Sun — Shade	Well Drained- Wet	1000-4000	flies
Pisonia sandwicensis	Áulu	Tree	Brown-White	30-50′	Perennial, June, July, August	Full Sun – Partial Sun	Well Drained	850-3400+	bees, flies
Pisonia umbellifera	Pāpala kēpau	Shrub/Tree	White, Pink	10-50′	Perennial	Full Sun – Partial Sun	Well Drained	295-2625	moths, flies, bees
Pittosporum confertiflorum	Hō'awa	Shrub/Tree	White, Cream	2-50′	Perennial	Full Sun – Partial Sun	Well Drained	550-7000	moths, flies, bees
Pittosporum glabrum	Hō'awa	Tree	White, Cream	15-30′	Perennial, Year Round	Full Sun — Partial Sun	Well Drained- Moist	785-6465	moths, flies, bees
Pittosporum hawaiiense	hoʻawa	Tree	Cream	10-25′	Perennial	Full Sun – Partial Sun	Well Drained- Moist/Wet	1700-6000	moths, flies, bees
								,	ntinued on page 10\

(continued on page 19)





Scientific Name	Hawaiian Name/ Common Name	Habit	Flower Color	Height (in feet)	Perennation and Bloom Period	Sun	Soil	Elevation (in feet)	Pollinators
Pittosporum hosmeri	Hō'awa	Tree	White, Cream	10-30′	Perennial, Year Round	Full Sun – Partial Sun	Well Drained	1200-3500	moths, flies, bees
Polyscias hawaiensis	'Ohe	Tree	Red	15-50+'	Perennial	Full Sun — Partial Sun	Well Drained- Moist	500-3500	flies, moths
Polyscias racemosa	Pūkōlakalaka	Tree	Red, Yellow	15-30′	Perennial, Year Round	Full Sun – Partial Sun	Well Drained	395-1300+	flies, moths
Polyscias sandwicensis	'Ohe makai	Tree	Purple	15-50+'	Perennial, Fall	Full Sun — Partial Sun	Well Drained	100-2600+	flies, moths
Pritchardia spp.	Loulu	Tree	Yellow	15-60′	Perennial	Full Sun	Well Drained	Variable	flies
Psychotria greenwelliae	kõpiko nui	Tree	White	15′	Perennial	Full Sun — Partial Sun	Well Drained - Moist	2000 - 4000	flies, bees, moths
Psychotria mariniana	Kōpiko	Tree	White	15-50+'	Perennial, Year Round	Full Sun – Partial Sun	Well Drained- Moist	200-4000	moths, bees, flies
Psychotria mauiensis	'opiko	Shrub/Tree	White-Green	10-45′	Perennial	Partial Sun	Moist	500-5000	flies, bees, moths
Psydrax odorata	Alahe'e	Shrub/Tree	White	10-50'	Perennial, Year Round	Full Sun – Partial Sun	Well Drained	0-2700	moths, bees, flies
Rhus sandwicensis	Neneleau	Tree	White	6-30′	Perennial	Full Sun — Partial Sun	Well Drained- Moist	500-2500	bees, flies, honey bees favorite
Rubus hawaiensis	'Ākala	Subshrub	Pink	6-10′	Perennial, April-July	Full Sun – Partial Sun	Moist	2000-10000	bees
Rumex giganteus	Pāwale	Subshrub/Shrub	Pink-Red	Up to 6.5'	Perennial	Full Sun	Mesic-Wet	2000-10000	bees, flies, butterflies
Rumex skottsbergii	Pāwale	Subshrub/Shrub	Cream-Green	3-5'	Perennial	Full Sun	Well Drained	Variable	bees, flies, moths
Santalum paniculatum	`lliahi	Shrub/Tree	Green to Yellow and Orange/Brown	10-35′	Perennial, Year Round	Full Sun – Partial Sun	Well Drained- Moist	1500-6500	bees, flies
Santalum freycinetianum	ʻlliahi	Shrub/Tree	Red, Pink	2-50′	Perennial, Year Round	Full Sun – Partial Sun	Well Drained- Moist	800-3000	butterflies, bees, birds
Sapindus oahuensis	Lonomea	Shrub/Tree	White	30-50'+	Perennial, Spring, Summer and Winter	Full Sun – Partial Sun	Well Drained	200-2000	bees, flies, moths
Scaevola chamissoniana	Naupaka kuahiwi	Shrub/Tree	White	2-10′	Perennial, Year Round	Full Sun — Partial Sun	Well Drained- Moist	1500-3500	flies, bees, moths
Scaevola gaudichaudiana	Naupaka kuahiwi	Shrub	White	2-30′	Perennial, Year Round	Partial Sun-Shade	Well Drained- Moist	555-2600	flies, bees, moths
Scaevola kilaueae	Huahekili uka	Shrub	White	2-10′	Perennial	Full Sun	Well Drained	3000-5000	flies, bees, moths
Scaevola sericea	Naupaka-kahakai	Shrub	White	2-10′	Perennial, Year Round	Full Sun	Well Drained	Coastal	flies, bees, moths
Sesbania tomentosa	'Ohai	Shrub	Orange, Red, Yellow	2-30′	Perennial, Year Round	Full Sun – Partial Sun	Well Drained	< 2500	birds, bees
Sophora chrysophylla	Mamani	Shrub/Tree	Yellow	6-50′	Perennial, July- November	Full Sun – Partial Sun	Well Drained	1400-10000+	birds, bees
Styphelia tameiameiae	pūkiawe	Shrub	Yellow	Up to 15'	Perennial	Full Sun	Well Drained to Wet	0-10000	bees, flies
Vaccinium calycinum	Ōhelo kau lā'au	Shrub	Pink	2-30′	Perennial, Year Round	Full Sun – Partial Sun	Well Drained- Wet, Moist	1600-5800	bees, flies
Vaccinium reticulatum	Ohelo 'Ai	Shrub	Red	2-10′	Perennial, Year Round	Full Sun – Partial Sun	Well Drained- Moist	2100-12000	bees, flies
Vitex rotundifolia	Põhinahina	Shrub	Blue, Purple	2-10'	Perennial, Year Round	Full Sun	Well Drained	0-50	bees, butterflies
Wikstroemia sandwicensis	Ākia	Shrub/Tree	Green, Yellow	2-10'	Perennial, Fall-Winter	Filtered Sun	Well Drained - Wet	10 - 5000	butterflies, moths, bees
Wikstroemia phillyreifolia	Ākia	Shrub/Tree	Yellow	2-15'	Perennial	Full Sun	Well Drained	0-7500+	butterflies, moths, bees
Wikstroemia uva-ursi	Ākia	Shrub	Yellow	2-6′	Perennial, Fall-Winter	Full Sun – Partial Sun	Well Drained	0-1375+	moths, butterflies

BEE-POLLINATED PLANTS

OF THE HAWAIIAN ISLANDS PROVINCE

Common Bee-Pollinated Ornamentals and Crops								
	Large Carpenter	Small Carpenter	Leafcutter					
FLOWERS								
Aster	Х	Х	Х					
Beebalm			Х					
Black-eyed Susan	Х		Х					
Catnip		Х						
Coneflower	Х		Х					
Cow parsley								
Goldenrod		Х	Х					
Irises	Х							
Lavender	Х		Х					
Monring glory		Х						
Oregano		Х						
Passion flowers	Х		Х					
Penstemon	Х		Х					
Phacelia		Х	Х					
Potentilla								
Rose	Х	Х						
Rosemary	Х		Х					
Sage	Х		Х					
Salvia	Х		Х					
Saxifrage								
Sorrel		Х						
Sunflowers	Х	Х	Х					
Verbena			Х					
Yarrow		Х	Х					

Common Bee-Pollinated Ornamentals and Crops						
	Large Carpenter	Small Carpenter	Leafcutter			
Eggplant	Х					
Cucumber	Х					
Squash	Х					
Pumpkins	Х					
Gourds	Х					
Tomatoes	Х					
Thyme			Х			
TI	ROPICAL FRU	ITS				
Citrus		Х	Х			
Cherimoya		Х				
Durian	Х					
Eucalyptus	Х	Х	Х			
Guava		Х				
Loquat		Х	Х			
Lychee		Х	Х			
Macadamia nut			Х			
Mango		Х	Х			
Mangosteen		Х				
Palms		Х				
Passion fruit	Х		Х			
Rambutan		Х				
Soursop		Х				
Starfruit		Х				
Surinam cherry			Х			

Wild honey bee on bidens sp. courtesy Kim Dillman



"CONSERVE HAWAI'I'S UNIQUE NATIVE PLANTS
BY INCLUDING THEM IN HOME LANDSCAPING.
NATIVE PLANTS ADD BEAUTY, VARIETY AND
FOOD SOURCES FOR NATIVE POLLINATORS
AND HONEY BEES."

- KIM DILLMAN, BIG ISLAND PLANTS, VOLCANO, HAWAI'I



HAWAI'I NURSERIES THAT SPECIALIZE IN FORESTRY TREES, NATIVE OR INTRODUCED

Note that most have minimum orders of \$100 to \$500 and most grow to order.

State Tree Nursery Division of Forestry and Wildlife Hilo, HI (808) 974-4221

David and Victoria Antova H and S Farms (Ferns only) Mountain View, HI besthawaiianflowers@gmail.com (808) 969-6364

Allie Atkins Lehua Lena Nursery PO Box 1479 Kea'au, HI 96749 (808) 966-7975 lehualenanursery.wixsite.com/website

Rick Barboza Hui Ku - Maoli Ola Native Hawaiian Plant Specialists 46-403 Ha'iku Road Kãne'ohe, Hawai'i 96744 (808) 295-7777 nativehawaiianplants@gmail.com hawaiiannativeplants.com Mauna Ikena Linda Burnham Larish P.O. Box 1337 Kea'au, HI 96749 maunaikena@gmail.com (808) 966-6337

Kim Dillman Big Island Plants PO BOX 338 Volcano, Hawaii - 96785 bigislandplants.com kim@bigislandplants.com (808)-985-8596

David DeEsch Hamakoa Nursery Koa and 'ōhi'a seedlings PO Box 1428 Honokaa, HI 96727 egznhoney@lycos.com hamakoa.com (808) 775-1663 Betsy Garties and Victoria Paul Aikane Nursery PO Box 551708 Kapa'au, HI 96755 office@aikanenursery.com aikanenursery.com (808) 430-8198

Nina Gutmanis and Louis Bauguess Grow Native Corporation PO Box 753 Mt. View, HI 96771 (808) 968-8350 endflorahi@aol.com

Brian Kiyabu Amy Greenwell Ethnobotanical Garden Native and Polynesian-introduced plants only; min. order \$500.00 PO Box 1053 Captain Cook, HI 96704 (808) 323-3318 info@amygreenwell.garden amygreenwell.garden Lelan Nishek Kaua'i Nursery & Landscaping 3-1550 Kaumuali'i Hwy. Lihue, HI 96766 (808) 245-7747 info@kauainursery.com kauainursery.com

Ethan Romanchak
Jonathan Keyser
Native Nursery LLC
Mailing address:
PO Box 806
Kula, HI 96790
(808) 878-8276
info@mauinativenursery.com
Street address:
1267 Naalae Rd Kula Maui HI
(808) 281-8494 (Ethan Romanchak)
(808)250-3341 (Jonathan Keyser)
mauinativenursery.com

Jill Wagner Future Forests Nursery PO Box 847 Kailua Kona, HI 96745 (808) 325-2377 trees@forestnursery.com forestnursery.com

HABITAT AND NESTING REQUIREMENTS OF NATIVE HAWAIIAN BEES

Large carpenter bees:

Soft dead wood, poplar, cottonwood or willow trunks and limbs, structural timbers including redwood. Depending on the species, there may be one or two brood cycles per year. These bees can be active all day even in the hottest weather.

Small carpenter bees:

Pithy stems including roses and blackberry canes. These bees are more active in the morning but can be found at other times.

Leafcutter bees:

Pre-existing circular tunnels of various diameters in dead but sound wood created by emerging beetles, some nest in the ground. Leave dead limbs and trees to support not just pollinators but other wildlife. Leafcutter bees can be seen foraging throughout the day even in hot weather.

Yellow-faced bees:

In dead stems. These bees are more active during morning hours.

A BASIC CHECKLIST



-- LOGAN LEE, PRAIRIE SUPERVISOR MIDEWIN NATIONAL TALLGRASS PRAIRIE

BECOME FAMILIAR WITH POLLINATORS IN YOUR LANDSCAPE.

- Watch for activity throughout the day and the seasons.
- Keep a simple notebook of when and what comes to your garden. NOTE: It is not necessary to identify each species when you first get started. Simply note if it is a bee that likes the yellow flower that blooms in the fall.
- Consult a local field guide or web site (www.pollinator.org) when you are ready to learn more details.

ADD NATIVE PLANTS TO ATTRACT MORE NATIVE POLLINATORS.

- **%** List the plants you currently have in your landscape.
- Determine when you need additional flowers to provide nectar and pollen throughout the growing season.
- Add plants that provide additional seasons of bloom, create variable heights for shelter, and attract the types of pollinators you want.
- Mon't forget to include host plants that provide food and shelter for larval development.
- Contact your local native plant society or extension agent for more help.

USE POLLINATOR FRIENDLY LANDSCAPE PRACTICES TO SUPPORT THE POLLINATORS YOU ATTRACT.

- We Use Integrated Pest Management Practices to address pest concerns.
- Tolerate a little mess leave dead snags and leaf litter, keep areas bare for ground nesting pollinators, and leave some weeds that provide food for pollinators.
- **Provide** safe access to clean water.

NOTICE THE CHANGES THAT YOU HAVE HELPED TO CREATE!





Many books, websites, and people were consulted to gather information for this guide. Use this list as a starting point to learn more about pollinators and plants in your area.

BAILEY'S ECOREGION MAPS

USDA Forest Service

fs.fed.us/land/ecosysmgmt/ecoreg1_home.html

POLLINATION/POLLINATORS

Pollinator Partnership pollinator.org

North American Pollinator Protection Campaign nappc.org

Bee Friendly Gardening pollinator.org/bfg

Natural Resources Conservation Service nrcs.usda.gov

USDA Forest Service fs.fed.us/wildflowers/pollinators/

Wild Farm Alliance wildfarmalliance.org

Xerces Society Pollinator Program xerces.org

Illinois Natural History Survey inhs.uiuc.edu

The Forgotten Pollinators
Buchmann, S.L. and G.P. Nabhan.
1997. Island Press: Washington, DC.

Status of Pollinators in North America 2007. The National Academies Press: Washington, DC.

NATIVE PLANTS/GARDENING

Plant Conservation Alliance nps.gov/plants

Seeds of Success nps.gov/plants/sos

Lady Bird Johnson Wildflower Center

wildflower.org/plants/

USDA Hardiness Zone Map usna.usda/Hardzone/

U.S. National Arboretum usna.usda.gov/Hardzone/ushzmap. html

USDA, NRCS. 2007. The PLANTS Database

plants.usda.gov

NATIVE BEES

Alternative Pollinators: Native Bees National Sustainable Information Service

by Lane Greer, NCAT Agriculture Specialist, Published 1999, ATTRA Publication #IP126 attra.ncat.org/attra-pub/nativebee. html

Plants Attractive to Native Bees Agriculture Research Service ars.usda.gov/Research/docs. htm?docid=12052

Bees of the World

Christopher O'Toole and Anthony Raw. 1999. Blandford. London, UK.

BUTTERFLIES AND MOTHS

Butterflies and Moths of North America.

Opler, Paul A., Harry Pavulaan, Ray E. Stanford, Michael Pogue, coordinators. 2006. butterfliesandmoths.org/

Butterflies of North America

Jim Brock and Kenn Kaufman. 2003. Houghton Mifflin. New York, NY.

North American Butterfly Association naba.org

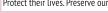
FEEDBACK

We need your help to create better guides for other parts of North America. Please e-mail your input to **feedback@pollinator.org** or fax to **415-362-3070**.

- **%** How will you use this guide?
- Do you find the directions clear? If not, please tell us what is unclear.
- **%** Is there any information you feel is missing from the guide?
- **%** Any other comments?

THANK YOU
FOR TAKING
THE TIME TO HELP!



























ELIZABETH L. LEY STEPHEN BUCHMANN, PH.D. **GARY KAUFFMAN OLIVIA JACOBSEN MARY RAGER BRIAN DYKSTRA** LINDSAY KWONG VICTORIA WOJCIK, PH.D.

EDITORIAL:

LAURIE DAVIES ADAMS **BRIAN DYKSTRA MARY RAGER JENNIFER TSANG**

PRODUCTION SUPERVISION:

MARY RAGER JENNIFER TSANG

DESIGN:

MARGUERITE MEYER

CONCEPT REVIEW:

Big Island Plants, Kim Dillman Bishop Museum, Clyde Imada

Botanic Gardens Conservation International - US, Abby Hird

Island Princess, Dave Schell

Hawaii Department of Agriculture, Pat Conant, Danielle Downey, Jacqueline Robson, Lauren Rusert

Hawaii Department of Land and Natural Resources, Lyman Perry

Hawaii Invasive Species Council, Josh Atwood, Chuck Chimera,

Patricia Clifford

Starr Environmental, Forest and Kim Starr

The University of Hawaii, Karl Magnacca

PHOTO CONTRIBUTORS:

Karl Magnacca

Kim Dillman

Lauren Rusert

Danielle Downey

Jonathan Starr

Colleen Kwong

ORIGINAL CONCEPT CREATOR:

Larry Stritch, Ph.D.

For a copy of this brochure, or for another region, visit pollinator.org

