Pollinator Steward Certification



A PROGRAM OF POLLINATOR PARTNERSHIP

Module 4:

Creating Habitat for Pollinators Overview

Tuesday, March 4th, 2025

Anthony Colangelo Pollinator Partnership

Dr. Lora Morandin Pollinator Partnership

www.pollinator.org stewards@pollinator.org



Housekeeping:

- This week's recording will be shared on the Course Information page by Friday.
 All recordings will be available until December 31st, 2025
- Closed captioning is available enable in your controls.
- Please put questions in the Q&A box; UPVOTE questions you like!
- Questions for panelists will be answered at the end of the session.
- Contact <u>stewards@pollinator.org</u> for registration issues, questions, etc.
- Engage in respect and kindness with each other in the chat.
- We suggest that you write down in point form or 1-2 sentences the key takeaways from each training while you are attending live.





Tonight's Speakers!



Anthony Colangelo
Outreach and Education Specialist
Pollinator Partnership



Lora Morandin, PhD
Associate Director
Pollinator Partnership



What are Ecoregions?


- Ecoregions define areas of land where ecosystems are generally similar
- System created as a management tool used to predict responses to land management practices throughout large areas
- Accurate way to decide which plants belong to which climatic and soil conditions to support pollinators and their habitat in a specific area






Ecoregional Planting Guides


















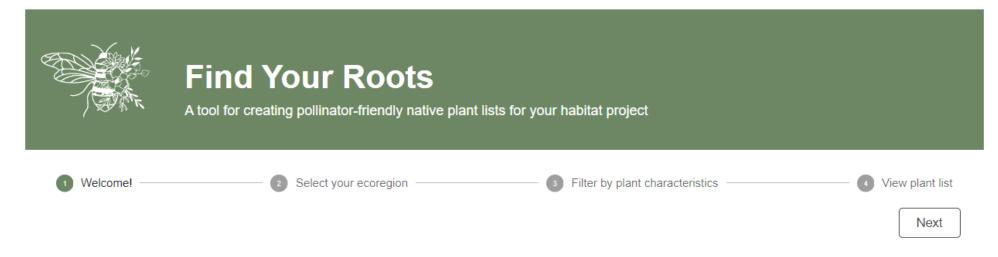


Common Flower Also a Height **Pollinators** Botanical Name Colour Sun Name Season Moisture host swamp milkweed 0.30-1.5m moist to wet butterflies, bees Asclepias incarnata purple, pink June-August sun to partial Asclepias tuberosa butterfly weed less than 1 m yellow, orange June-September drained butterflies, bees shade Campanula sun to partial dry, well harebell less than 1n June-September hummingbirds blue, purple gieseckeana shade drained butterflies, bees Chelone glabra white turtlehead up to 1m July - September sun to shade moist to wet pink dry, well Cirsium discolor field thistle 1-2m purple, pink sun butterflies September drained sun to partia laceleaf tickseed May - August bees, butterflies Coreopsis lanceolata up to 1m moist to dry sun yellow, white, dry, well 0.5-1.5m Dasiphora fruticosa shrubby cinquefoil June-September sun butterflies, bees drained sun to partial dry to moist hummingbirds, Desmodium canadense purple, pink July - August shade well drained Erythronium yellow trout lily ess than 1m yellow April - June shade americanum spotted Joe Pye sun to partia moist to wet 0.5-2m July - September butterflies, bees Eutrochium maculatum purple, pink weed shade well drained well drained bees, butterflies, Eupatorium perfoliatum common boneset 1-1.5 m sun Septepmber to moist moist to wet sun to partia Gentiana andrewsii closed gentian less than 1m blue, purple September shade well drained sun to partia August-October Gentianopsos crinita fringed gentian 0.5-1 m wet to moist bees shade wild geranium less than 1m April-June butterflies, bees Geranium maculatum purple, pink shade drained sun to partial yellow, brown Helenium autumnale sneezeweed 1-1.5m July - September moist to wet shade flies, butterflies sun to partial 0.5-1.5m butterflies, bees Helianthus divaricatus yellow July-September sunflower shade partial shade hummingbirds, yellow, orange jewelweed 0.5-1.5m July-October Impatiens capensis moist to we greenish brown to shade butterflies, bees hummingbirds, wild blue iris up to 1m blue, purple May-August moist to wet Iris versicolor shade sun to partial Lilium philadelphicum wood lily up to 1m red, orange June-August hummingbirds shade August -October sun to partial cardinal flower 1-1.5m Lobelia cardinalis red shade hummingbirds sun to partial hummingbirds, August-0.5-1.5m Lobelia siphilitica great blue lobelia butterflies, bees September shade well drained partial shade Lysimachia ciliata fringed loosestrife 0.5-1.5m yellow June-August moist to shade sun to partial June-August Lysimachia terrestris shade

CONTINUED ON PAGE 18



Find Your Roots Planting Tool



Welcome to Pollinator Partnership Pollinator Plant Selection Tool, *Find Your Roots*. The tool is based on the lists of native plants that support pollinators from our Ecoregional Planting guide series. Guides contain detailed information on pollinators, how to help them, and feature specific ecoregional information. Use this tool to make it easier to create customized plant lists for your region and requirements.

You can create your plant list by first selecting your region, using your zip code or selecting your location on a map. Then, you will be able to filter plants based on your pollinator planting needs. It's easy and fun, and the bees and butterflies will thank you!

For App feedback contact Pollinator Partnership at info@pollinator.org.

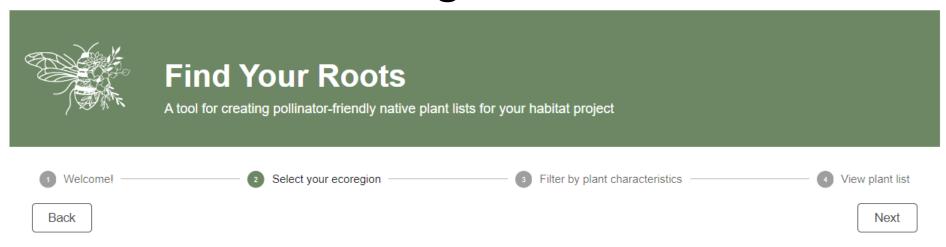
Funding for this plant selector tool was provided by the US Forest Service.



Next: Select region



Find Your Roots Planting Tool



Plants in this database support pollinators and are native to specific ecoregions in the US. Start your list by getting only the plants that are native to your ecoregion by entering your zip code or clicking on your ecoregion on the map.

_ Zip Code ______

Next: Apply filters

Lists are currently available only for the areas in green. If there is no list for your region, select the closest region, and reach out to us about creating a native pollinator plant list for your area!





Find Your Roots Planting Tool



Now that we've generated a list of native plants that will support pollinators in your ecoregion, click 'Next' to go to the plant list or choose some filters to refine and customize your list to your planting area and preferences. We recommend customizing the 'Sun Requirements' and 'Soil Moisture' filters to suit your growing conditions. The other filters are optional based on your preferences.

Next: View plants

(Recommended) Choose one or more plant types:	(Recommended) Choose one or more soil moisture states:
Plant type	Soil moisture
Recommended) Choose one or more sun exposure evels:	Choose one or more flower colours:
Choose bloom season: Spring - Winter	Choose plant height range (feet): 0 - 190 feet



Garden Recipe Cards

Planting Guide for your native pollinator garden Use the arrangement below to have a continuous garden - spring, summer, & fall

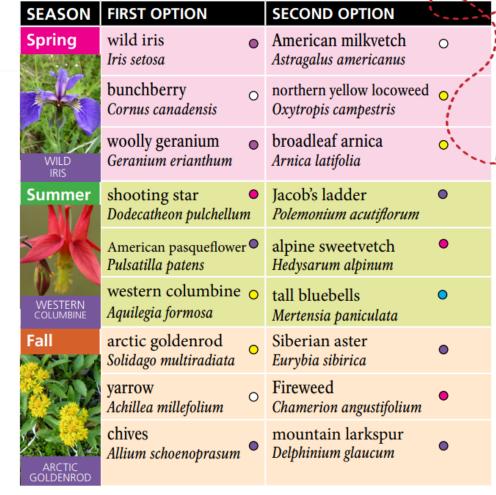
ALASKA











o color dots above indicate bloom color Image credits for above: USFWS



3'

For best results, use multiple plants of each species.







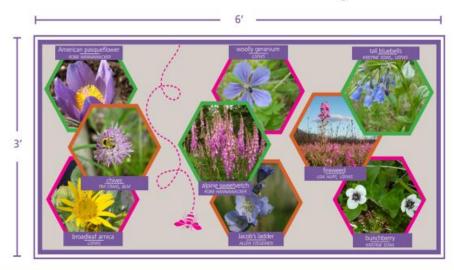




The 3 x 3 Rule


3 species blooming in each of the 3 seasons


DIVERSITY
Color and shape





















Course Information Page:


The Course Information page is your homebase for module recordings, updates, and program resources. Login to the Course Information page using the following username and password:

website: https://www.pollinator.org/psc/course-info

username: PollinatorSteward

password: psc2025

Please do not share the username and password as this page is only for registered participants of the 2025 Pollinator Steward Certification program.





Wrap Up and Next Week:

NEXT WEEK, we will have three back-to-back sessions where we will get into the details of various habitat types.

- <u>Tuesday, March 11th</u>, we will focus on habitat creation for yards and small to medium-sized gardens.
- <u>Wednesday, March 12th</u>, we will focus on habitat creation on a large scale for those who manage rights-of-way, parks, roadsides, and cities.
- Thursday, March 13th, we will complete our habitat modules with a focus on supporting pollinators in agricultural landscapes.

For certification, attendance (or later viewing) of ONE of the above three is required



