

SELECTING
PLANTS
FOR
POLLINATORS



A REGIONAL GUIDE FOR FARMERS, LAND MANAGERS, AND GARDENERS IN THE



PLAIN MIXED PROVINCE

INCLUDING THE STATES OF:

DELAWARE, FLORIDA, GEORGIA, LOUISIANA, NORTH CAROLINA, SOUTH CAROLINA

AND PARTS OF

ALABAMA, MARYLAND,
MISSISSIPPI, TEXAS,
AND VIRGINIA



TABLE OF CONTENTS

WHY SUPPORT POLLINATORS?	4
GETTING STARTED	5
OUTER COASTAL PLAIN MIXED PROVINCE	6
MEET THE POLLINATORS	8
PLANT TRAITS	10
DEVELOPING PLANTINGS	12
FARMS	13
PUBLIC LANDS	14
HOME LANDSCAPES	15
BLOOM PERIODS	16
PLANTS THAT ATTRACT POLLINATORS	18
HABITAT HINTS	20
CHECKLIST	22
RESOURCES AND FEEDBACK	23

This is one of several guides for different regions in the United States. We welcome your feedback to assist us in making the future guides useful. Please contact us at feedback@pollinator.org

SELECTING PLANTS FOR POLLINATORS

A REGIONAL GUIDE FOR FARMERS, LAND MANAGERS, AND GARDENERS

IN THE

ECOLOGICAL REGION OF THE

OUTER COASTAL PLAIN
MIXED PROVINCE

INCLUDING THE STATES OF:

DELAWARE, FLORIDA, GEORGIA, LOUISIANA, NORTH CAROLINA, SOUTH CAROLINA

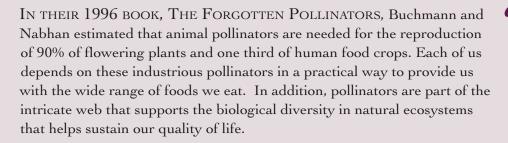
AND PARTS OF

ALABAMA, MARYLAND, MISSISSIPPI, TEXAS,
AND VIRGINIA

A NAPPC AND POLLINATOR PARTNERSHIP PUBLICATION

This guide was funded by the National Fish and Wildlife Foundation, the C.S. Fund, the Plant Conservation Alliance, the U.S. Forest Service, and the Bureau of Land Management with oversight by Pollinator Partnership (pollinator.org), in support of the North American Pollinator Protection Campaign (NAPPC–nappc.org).

WHY SUPPORT POLLINATORS?



Abundant and healthy populations of pollinators can improve fruit set and quality, and increase fruit size. In farming situations this increases production per acre. In the wild, biodiversity increases and wildlife food sources increase.

Apples, tomatoes, citrus, melons, and strawberries are some of the crops raised in the Outer Coastal Plain Mixed Province that rely on honey bees and native bees for pollination. Domestic honey bees pollinate approximately \$10 billion worth of crops in the U.S. each year.

Unfortunately, the numbers of both native pollinators and domesticated bee populations are declining. They are threatened by habitat loss, disease, and the excessive and inappropriate use of pesticides. The loss of commercial bees to Colony Collapse Disorder (CCD) has highlighted how severe the issues of proper hive management are to reduce stresses caused by disease, pesticide use, insufficient nutrition, and transportation practices. Currently, the pollination services that the commercial beekeeping industry provides are receiving much needed research and conservation resources. The efforts to understand the threats to commercial bees should help us understand other pollinators and their roles in the environment as well.

It is imperative that we take immediate steps to help pollinator populations thrive. The beauty of the situation is that by supporting pollinators' need for habitat, we support our own needs for food and support diversity in the natural world.

Thank you for taking time to consult this guide. By adding plants to your landscape that provide food and shelter for pollinators throughout their active seasons and by adopting pollinator friendly landscape practices, you can make a difference to both the pollinators and the people that rely on them.

Kelly Bills Executive Director Pollinator Partnership



THE WORLD, AND

WE MUST REMEMBER

THAT POLLINATORS

ARE A CRITICAL

LINK IN OUR FOOD

SYSTEMS."

-- PAUL GROWALD,
CO-FOUNDER,
POLLINATOR PARTNERSHIP







THIS REGIONAL GUIDE IS just one in a series of plant selection tools designed to provide information on how individuals can influence pollinator populations through choices they make when they farm a plot of ground, manage large tracts of public land, or plant a garden. Each of us can have a positive impact by providing the essential habitat requirements for pollinators including food, water, shelter, and enough space to allow pollinators to raise their young.

Pollinators travel through the landscape without regard to property ownership or state boundaries. We've chosen to use R.G. Bailey's classification system to identify the geographic focus of this guide and to underscore the connections between climate and vegetation types that affect the diversity of pollinators in the environment.

Bailey's Ecoregions of the United States, developed by the United States Forest Service, is a system created as a management tool and is used to predict responses to land management practices throughout large areas. This guide addresses pollinator-friendly land management practices in what is known as the Outer Coastal Plain Mixed Province.

Portions of eleven states make up the 173,800 square miles of this generally flat province with elevations ranging from sea level to around 300 feet. The topography is primarily gently sloping and made up of many slowly moving streams, lakes, marshes, and swamps. Average annual temperatures are mild, ranging from 60° to 70°F.

This moist, green province is characterized by rainfall throughout the year, between 40 to 60 inches annually, creating in many areas what is known as a temperate rainforest. This type of rainforest has fewer species of vegetation than its tropical counterpart and therefore has larger populations of individual species. Common

species include evergreen oaks and members of the laurel and magnolia families. Tree trunks are often covered in moss at higher elevations, and a well-developed lower layer of vegetation, including tree ferns, shrubs, and herbaceous plants is often present.

Long before there were homes and farms in this area, the original, natural vegetation provided continuous cover and adjacent feeding opportunities for wildlife, including pollinators. In choosing plants, aim to create habitat for pollinators that allow adequate food shelter, and water sources. Most pollinators have very small home ranges. You can make a difference by understanding the vegetation patterns of the farm, forest, or neighbor's yard adjacent to you and by making planting choices that support the pollinators' need for food and shelter as they move through the landscape.

OUTER COASTAL PLAIN MIXED PROVINCE

UNDERSTANDING THE OUTER COASTAL PLAIN MIXED PROVINCE

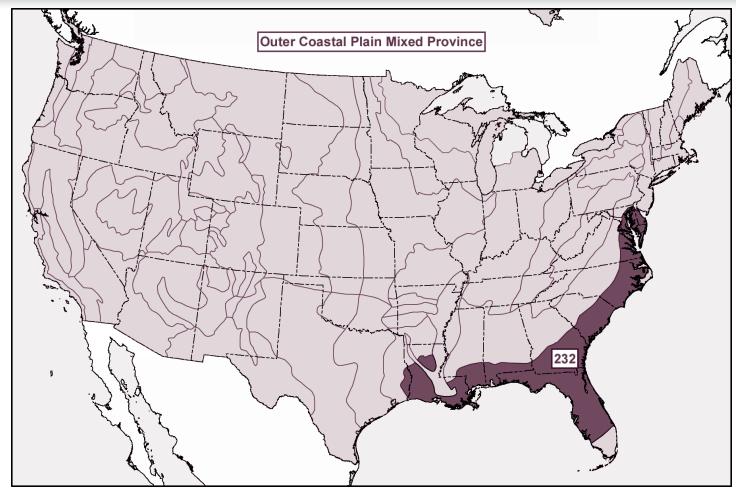


- This region is designated number 232 in the Baileys'
 Ecosystem Provinces. To see a map of the provinces go to:
 fs.fed.us/colorimagemap/ecoregl_provinces.html
- Not sure about which bioregion you live or work in? Go to pollinator.org and click on Ecoregion Locator for help.
- **%** 173,800 square miles within 11 states.
- **%** Primarily flat or gently sloping and characterized by marshes, swamps, lakes, and slow-moving streams.
- 🔀 Elevations ranging from sea level to around 300 feet.
- lpha Average annual temperature range from 60° to 70°F.
- X Average year-round precipitation between 40-60 inches.
- **W** USDA Hardiness Zones 7a-9b (1990 version).

CHARACTERISTICS

- **%** Dominated by evergreen oaks, laurels, magnolias.
- We Usually a well-developed lower layer of growth including tree ferns, small palms, shrubs, and herbaceous plants, including many lianas and epiphytes.
- Trees are often covered in moss at higher elevations where there are clouds and fog.
- 🔀 Gum and cypress are abundant along the Atlantic Coast.
- Subclimax pine forests dominate upland areas, and usually have an understory of grasses and sedges called savannas.





The Outer Coastal Plain

Mixed Province
includes the states of:

Delaware, Florida, Georgia,
Louisiana, North Carolina,
South Carolina

And parts of:

Alabama, Maryland, Mississippi, Texas, and Virginia ADDING NATIVE PLANTINGS IN RIPARIAN AREAS

TO IMPROVE POLLINATOR HABITAT MAKES

SENSE IN ADVANCING OUR FAMILY FARM'S

CONSERVATION AND ECONOMIC OBJECTIVES,

ENHANCING BENEFICIAL WILDLIFE AND

IMPROVING POLLINATION IN OUR ORCHARD

AND GARDEN.

--LEE MCDANIEL, FARMER AND PRESIDENT, NATIONAL ASSOCIATION OF CONSERVATION DISTRICTS

7

MEET THE POLLINATORS



Tiger Swallowtail butterfly on Purple Hollyhock, (above), and a honey bee on a large holly bush in the Atlanta, Georgia area.



WHO ARE THE POLLINATORS?

BEES

Bees are well documented pollinators in the natural and agricultural systems of the Outer Coastal Plain Mixed Province Province. A wide range of crops including apples, citrus, melons, strawberries, and tomatoes are just a few plants that benefit from bee pollinators.

Most of us are familiar with the colonies of honey bees that have been the workhorses of agricultural pollination for years in the United States. They were imported from Europe almost 400 years ago.

There are nearly 4000 species of native ground and twig nesting bees in the U.S. Some form colonies while others live and work a solitary life. Native bees currently pollinate many crops and can be encouraged to do more to support agricultural endeavors if their needs for nesting habitat are met and if suitable sources of nectar, pollen, and water are provided. Bees have tongues of varying lengths that help determine which flowers they can obtain nectar and pollen from.

The bumble bee (Bombus spp.) forms small colonies, usually underground. They are generalists, feeding on a wide range of plant material from February to November and are important pollinators of tomatoes. The sweat bee (family Halictidae) nests

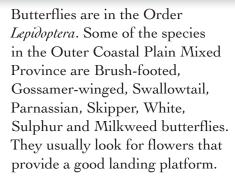
underground. Various species are solitary while others form loose colonies.

Solitary bees include carpenter bees (*Xylocopa* spp.), which nest in wood; digger, or polyester bees (*Colletes* spp.), which nest underground; leafcutter bees (*Megachile* spp.), which prefer dead trees or branches for their nest sites; and mason bees (*Osmia* spp.), which utilize cavities that they find in stems and dead wood. Cactus bees (*Diadasia* spp.) are also solitary ground nesters.

BUTTERFLIES

Gardeners have been attracting butterflies to their gardens for some time. These insects tend to be eye-catching, as are the flowers that attract them. Position flowering plants where they have full sun and are protected from the wind. Also, vou will need to provide open areas (e.g. bare earth, large stones) where butterflies may bask, and moist soil from which they may get needed minerals. By providing a safe place to eat and nest, gardeners can also support the pollination role that butterflies play in the landscape. It might mean accepting slight damage to the plants, known as host plants, that provide food for the larval stage of the butterfly.

A diverse group of butterflies are present in garden areas and woodland edges that provide bright flowers, water sources, and specific host plants. Numerous trees, shrubs, and herbaceous plants support butterfly populations.



Wet mud areas provide butterflies with both the moisture and minerals they need to stay healthy. Butterflies eat rotten fruit and even dung, so don't clean up all the messes in your garden!

MOTHS

Moths are most easily distinguished from butterflies by their antennae. Butterfly antennae are simple with a swelling at the end. Moth antennae differ from simple to featherlike, but never have a swelling at the tip. In addition, butterflies typically are active during the day; moths at night. Butterfly bodies are not very hairy, while moth bodies are quite hairy and more stout.

Moths, generally less colorful than butterflies, also play a role in pollination. They are attracted to flowers that are strongly sweet smelling, open in late afternoon or night, and are typically white or pale colored.

BEETLES

Over 30,000 species of beetles are found in the United States and many of them can be found on flower heads. Gardeners have yet to intentionally draw beetles

to their gardens, possibly because beetle watching isn't as inspiring as butterfly or bird watching. Yet beetles do play a role in pollination. Some have a bad reputation because they can leave a mess behind, damaging plant parts that they eat. Beetles are not as efficient as some pollinators. They wander between different species, often dropping pollen as they go. Beetle pollinated plants tend to be large, strong scented flowers with their sexual organs exposed. They are known to pollinate Magnolia, sweetshrub (Calycanthus), paw paws, and yellow pond lilies.

FLIES

It may be hard to imagine why one would want to attract flies to the garden. However, like beetles, the number of fly species and the fact that flies are generalist pollinators (visit many species of plants), should encourage us all to leave those flies alone and let them do their job as pollinators.

Recent research indicates that flies primarily pollinate small flowers that bloom under shade and in seasonally moist habitats. The National Research Council's *Status of Pollinators in North America* study states that flies are economically important as pollinators for a range of annual and bulbous ornamental flowers.

Plants pollinated by the fly include the American pawpaw (Asimina triloba), dead horse arum (Helicodiceros muscivorus), skunk cabbage (Symplocarpus foetidus),

goldenrod (*Solidago* spp.), and members of the carrot family like Queen Anne's lace (*Daucus carota*).

BIRDS

Hummingbirds are the primary birds which play a role in pollination in North America. Their long beaks and tongues draw nectar from tubular flowers. Pollen is carried on both the beaks and feathers of different hummingbirds. The regions closer to the tropics, with warmer climates, boast the largest number of hummingbird species and the greatest number of native plants to support the bird's need for food. White-winged doves (Zenaida asiatica) are also pollinators of the saguaro cactus (Carnegeia gigantea) in the south central United States.

Bright colored tubular flowers attract hummingbirds to gardens throughout the United States. Hummingbirds can see the color red; bees cannot. Many tropical flowers, grown as perennials in the Outer Coastal Plain Mixed Province, along with native woodland edge plants, attract hummingbirds.

BATS

Though bats in the Outer Coastal Plain Mixed Province are not pollinators, bats play an important role in pollination in the southwest where they feed on agave and cactus. The long-nosed bats' head shape and long tongue allows it to delve into flower blossoms and extract both pollen and nectar.





NOT ALL POLLINATORS ARE found in each North American province, and some are more important in different parts of the United States. Use this page as a resource to understand the plants and pollinators where you live.

Plants can be grouped together based on the similar characteristics of their flowers. These floral characteristics can be useful to predict the type of pollination method or animal that is most effective for that group of plants. This association between floral characteristics and pollination method is called a pollination syndrome.

The interactions of animal pollinators and plants have influenced the evolution of both groups of organisms. A mutualistic relationship between the pollinator and the plant species helps the pollinator find necessary pollen and nectar sources and helps the plant reproduce by ensuring that pollen is carried from one flower to another.

Plant					
Trait	Bats	Bees	Beetles		
Color	Dull white, green or purple	Bright white, yellow, blue, or UV	Dull white or green		
Nectar guides	Absent	Present	Absent		
Odor	Strong musty; emitted at night	Fresh, mild, pleasant	None to strongly fruity or fetid		
Nectar	Abundant; somewhat hidden	Usually present	Sometimes present; not hidden		
Pollen	Ample	Limited; often sticky and scented	Ample		
Flower Shape	Regular; bowl shaped – closed during day	Shallow; have landing platform; tubular	Large bowl-like, Magnolia		

This chart and more information on pollinator syndromes can be found at:



AND THE POLLINATORS THEY ATTRACT

Pollinator

Birds	Butterflies	Flies	Moths	Wind	
Scarlet, orange, red or white	Bright, including red and purple	Pale and dull to dark brown or purple; flecked with translucent patches	Pale and dull red, purple, pink or white	Dull green, brown, or colorless; petals absent or reduced	
Absent	Present	Absent	Absent	Absent	
None	Faint but fresh	Putrid	Strong sweet; emitted at night	None	
Ample; deeply hidden	Ample; deeply hidden	Usually absent	Ample; deeply hidden	None	
Modest	Limited	Modest in amount	Limited	Abundant; small, smooth, and not sticky	
Large funnel like; cups, strong perch support	Narrow tube with spur; wide landing pad	Shallow; funnel like or complex and trap-like	Regular; tubular without a lip	Regular; small and stigmas exerted	

http://fs.fed.us/wildflowers/pollinators/syndromes.shtml

DEVELOPING LANDSCAPE PLANTINGS THAT PROVIDE POLLINATOR HABITAT

WHETHER YOU ARE A FARMER of many acres, land manager of a large tract of land, or a gardener with a small lot, you can increase the number of pollinators in your area by making conscious choices to include plants that provide essential habitat for bees, butterflies, moths, beetles, hummingbirds and other pollinators.

FOOD:

Flowers provide nectar (high in sugar and necessary amino acids) and pollen (high in protein) to pollinators.

Fermenting fallen fruits also provide food for bees, beetles and butterflies. Specific plants, known as host plants, are eaten by the larvae of pollinators such as butterflies.

- Plant in groups to increase pollination efficiency. If a pollinator can visit the same type of flower over and over, it doesn't have to relearn how to enter the flower and can transfer pollen to the same species, instead of squandering the pollen on unreceptive flowers.
- Plant with bloom season in mind, providing food from early spring to late fall. (see Bloom Periods pp. 16-17)
- Plant a diversity of plants to support a variety of pollinators. Flowers of different color, fragrance, and season of bloom on plants of different heights will attract different pollinator species and provide pollen and nectar throughout the seasons.
- Many herbs and annuals, although

not native, are very good for pollinators. Mint, oregano, garlic, chives, parsley and lavender are just a few herbs that can be planted. Old fashioned zinnias, cosmos, and single sunflowers support bees and butterflies.

- Recognize weeds that might be a good source of food. For example, dandelions provide nectar in the early spring before other flowers open. Plantain is alternate host for the Baltimore Checkerspot.
- Learn and utilize Integrated Pest Management (IPM) practices to address pest concerns. Minimize or eliminate the use of pesticides.

SHELTER:

Pollinators need protection from severe weather and from predators as well as sites for nesting and roosting.

- Incorporate different canopy layers in the landscape by planting trees, shrubs, and different-sized perennial plants.
- Leave dead snags for nesting sites of bees, and other dead plants and leaf litter for shelter.
- Build bee boxes to encourage solitary, non-aggressive bees to nest on your property.
- Leave some areas of soil uncovered to provide ground nesting insects easy access to underground tunnels.
- Group plantings so that pollinators can move safely through the landscape protected from predators.
- Include plants that are needed

by butterflies during their larval development.

WATER:

A clean, reliable source of water is essential to pollinators.

- Natural and human-made water features such as running water, pools, ponds, and small containers of water provide drinking and bathing opportunities for pollinators.
- Ensure the water sources have a shallow or sloping side so the pollinators can easily approach the water without drowning.

Your current landscape probably includes many of these elements. Observe wildlife activity in your farm fields, woodlands, and gardens to determine what actions you can take to encourage other pollinators to feed and nest. Evaluate the placement of individual plants and water sources and use your knowledge of specific pollinator needs to guide your choice and placement of additional plants and other habitat elements. Minor changes by many individuals can positively impact the pollinator populations in your area. Watch for - and enjoy - the changes in your landscape!

• CAUTION: Remember that pesticides are largely toxic to pollinators. Extreme caution is warranted if you choose to use any pesticide. Strategically apply pesticides only for problematic target species.



Tomatoes, citrus, melons, apples and strawberries are a few of the food crops in the Outer Coastal Plain Mixed Province that will benefit from strong native bee populations that boost pollination efficiency. Incorporate different plants throughout the farm that provide food for native populations when targeted crops are not in flower.

Farmers have many opportunities to incorporate pollinator-friendly land management practices on their land which will benefit the farmer in achieving his or her production goals:

- Manage the use of pesticides to reduce the impact on native pollinators. Spray when bees aren't active (just after dawn) and choose targeted ingredients.
- Carefully consider the use of herbicides. Perhaps the targeted

weeds can provide needed food for pollinators.

- Minimize tillage to protect ground nesting pollinators.
- Ensure water sources are scattered throughout the landscape.
- Choose a variety of native plants to act as windbreaks, riparian buffers, and field borders throughout the farm.
- Plant unused areas of the farm with temporary cover crops that can provide food or with a variety of trees, shrubs, and flowers that provide both food and shelter for pollinators.
- Check with your local Natural Resources Conservation Service (NRCS) office to see what technical and financial support might be available to assist you in your effort to provide nectar, pollen, and larval food sources for pollinators on your farm.

FOOD SUPPLIES FOR

BEES ARE CRITICAL

TO MAINTAINING

STRONG HIVES

FOR ALMOND

POLLINATION

THE FOLLOWING

WINTER.


-- DAN CUMMINGS, CHICO, CALIFORNIA ALMOND GROWER.



PUBLIC LANDS

FROM **HUMMINGBIRDS** TO BEETLES, TO BUTTERFLIES, **NATURE'S** POLLINATORS HELP **KEEP MIDEWIN'S** TALLGRASS PRAIRIE **RESTORATIONS FULL OF DIVERSE FLOWERING** PLANTS. INSECT MONITORING PROVIDES A KEY MEASURE OF OUR SUCCESS.

-- LOGAN LEE PRAIRIE SUPERVISOR, MIDEWIN NATIONAL TALLGRASS PRAIRIE



Public lands are maintained for specific reasons ranging from high impact recreation to conservation. In the Outer Coastal Plain Mixed Province, natural areas have been altered to allow for roads, buildings, open lawn areas, boat ramps, and vistas. Less disturbed natural areas can be augmented with plantings of native plant species. Existing plantings around buildings and parking areas should be evaluated to determine if pollinator-friendly plants can be substituted or added to attract and support pollinators. Public land managers have a unique opportunity to use their plantings as an education tool to help others understand the importance of pollinators in the environment through signs, brochures, and public programs.

In an effort to increase populations of pollinators the land manager can:

- Inventory and become knowledgeable of local pollinators.
- Provide connectivity between vegetation areas by creating corridors of perennials, shrubs, and trees that provide pollinators shelter and food as they move through the landscape.
- Maintain a minimum of lawn areas that support recreational needs.
- Restrict the use of pesticides and herbicides.
- Provide water sources in large open areas.
- Maintain natural meadows and openings that provide habitats for sun-loving wildflowers and grasses.
- Remove invasive species and encroaching shrubs and trees.





"A GARDEN IS
ONLY AS RICH AND
BEAUTIFUL AS THE
INTEGRAL HEALTH
OF THE SYSTEM;
POLLINATORS
ARE ESSENTIAL TO
THE SYSTEM - MAKE
YOUR HOME THEIR
HOME."

-- DERRY MACBRIDE NATIONAL AFFAIRS AND LEGISLATION CHAIRWOMAN, GARDEN CLUB OF AMERICA Gardeners have a wide array of plants to use in their gardens. Native plants, plants introduced from years of plant exploration from around the world, and plants developed by professional and amateur breeders can be found in garden centers, in catalogs, and on web-sites. Use your knowledge of pollinator needs to guide your choices.

- Choose a variety of plants that will provide nectar and pollen throughout the growing season.
- Resist the urge to have a totally manicured lawn and garden. Leave bare ground for ground nesting bees. Leave areas of dead wood and leaf litter for other insects.
- Strive to eliminate the use of all pesticides.
- Find local resources to help you in your efforts. Contact your local county extension agent or native plant society. Visit your regional botanic gardens and arboreta.

The scale of your plantings will vary but it is important to remember that you are trying to provide connectivity to the landscape adjacent to your property. Don't just look within your property boundaries. If your neighbor's property provides an essential element, such as water, which can be utilized by pollinators visiting your land, you may be able to devote more space to habitat elements that are missing nearby. It is best to use native plants which have evolved to support the needs of specific native pollinators. Some pollinators, however, are generalists and visit many different plants, both native and non-native. Be sure that any non-native plants you choose to use are not invasive. Remember that specialized cultivars sometimes aren't used by pollinators. Flowers that have been drastically altered, such as those that are double or a completely different color than the wild species, often prevent pollinators from finding and feeding on the flowers. In addition, some altered plants don't contain the same nectar and pollen resources that attract pollinators to the wild types.

• CAUTION: Take time to evaluate the source of your plant material. You want to ensure you get plants that are healthy and correctly identified. Your local native plant society can help you make informed decisions when searching for plants.







The following chart lists plants and the time they are in bloom throughout the growing seasons. Choose a variety of flower colors and make sure something is blooming at all times! Note for all charts: When more than one species of the same genus is useful, the genus name is followed by "spp."

Botanical Name	Common Name			March	April	May	June	July	Aug	Sept	Oct	Nov
				Tree	s & Shruk	os						
Agarista populifolia	Florida Leucothoe	white	May-June			white	white					
Aesculus parviflora	Bottlebrush Buckeye	white	July-August					white	white			
Aesculus pavia	Red Buckeye	red, reddish- yellow	April-May		red, reddish- yellow	red, reddish- yellow						
Aronia arbutifolia	Red Chokeberry	white	March-May	white	white	white						
Asimina parviflora	Small-fruited Pawpaw	reddish-maroon	April-May		reddish- maroon	reddish- maroon						
Baccharis halimifolia	Groundsel Bush	white	Sept-Oct							white	white	
Callicarpa americana	American Beautyberry	lavander, pink	June-July				lavander, pink	lavander, pink				
Clethra alnifolia	Sweet Pepperbush	white	July					white				
Cliftonia monophylla	Black Ti-ti	white or pink	March-April	white or pink	white or pink							
Clinopodium georgianum	Georgia Savory	light pink	July-Sept					light pink	light pink	light pink		
Clinopdium coccineum	Red Savory	red	July-Sept					red	red	red		
Crataegus aestivalis	Mayhaw	white	March-April	white	white							
Cyrilla racemiflora	Ti-ti, Leatherwood	white	May-July			white	white	white				
Erythrina herbacea	Coral Bean	red	May-July			red	red	red				
Eubotrys racemosa	Coastal Fetterbush	white	April-May		white	white						
Fothergilla gardenii	Fothergilla	white	March-May	white	white	white						
Gordonia lasianthus	Loblolly Bay	white	July-Sept					white	white	white		
Halesia diptera var. diptera	Two Wing Silverbell	white	April-May		white	white						
llex coriacea	Big Gallberry	white	March-May	white	white	white						
llex decidua var. decidua	Possum-haw	white	March-May	white	white	white						
Ilex glabra	Inkberry	white	May-June			white	white					
llex vomitoria	Yaupon	white	March-May	white	white	white						
Illicium floridanum	Purple Anise	maroon	April-May		maroon	maroon						
Itea virginica	Virginia Sweetspire	white	May-June			white	white					
Lyonia lucida	Shining Fetterbush	white	April-May		white	white						
Magnolia grandiflora	Southern Magnolia	white	May-June			white	white					
Magnolia virginiana var. virginiana	Sweet Bay	white	April		white							
Morella cerifera	Common Wax Myrtle	white	April		white							
Rhododendron alabamense	Alabama Azalea	white	March-April	white	white							
Rhododendron atlanticum	Coastal Azalea	pinkish white	April-May		pinkish white	pinkish white						
Rhododendron austrinum	Florida Azalea	yellowish-orange	April		yellowish- orange							
Persea borbonia	Red Bay	yellow, small	May-June			yellow, small	yellow, small					
Pinckneya bracteata	Fever-tree	creamy rose	May-June			creamy rose	creamy rose					
Sabal minor	Dwarf Palmetto	white	June-July				white	white				
Sesbania drummondii	Poisonbean	light yellow	August						light yellow			
Stewartia malacodendron	Silky Camellia	white	May-June			white	white					
Styrax americanus var. americanus	American Snowbell	white	April-June		white	white	white					
Styrax grandifolius	Bigleaf Snowbell	white	April-May		white	white						
Vaccinium crassifolium	Creeping Blueberry	white	April-May		white	white						
Viburnum nudum	Possumhaw	white	April-May		white	white						

16

Botanical Name	Common Name			March	April	May	June	July	Aug	Sept	Oct	Nov
Zenobia pulverulenta	Zenobia	white	April-June		white	white	white					
				Peren	nial Flow	ers						
Asclepias lanceolata	Red Milkweed	orange-red	June-August						yellow	yellow	yellow	
Bigelowia nudata	Rayless Goldenrod	yellow	Aug-Oct						white/pink	white/pink	white/pink	
Boltonia caroliniana	Carolina Doll's-daisy	white/pink	Aug-Oct					purple to pink	purple to pink	purple to pink	purple to pink	
Carphephorus odoratissimus	Vanilla Plant	purple to pink	July-Oct									
Cirsium horridulum	Yellow Thistle	pale yellow or purple	March-May	pale yellow or purple	pale yellow or purple	pale yellow or purple						
Conradina canescens	Gray Rosemary	light purple	January-May	light purple	light purple	light purple						
Chrysogonum virginianum var. australe	Gulf Coast Green- and-gold	yellow	March-May	yellow	yellow	yellow						
Dyschoriste oblongifolia	Blue Twin Flower	blue	April-May		blue	blue						
Coreopsis falcata	Pool Coreopsis	yellow	May-July			yellow	yellow	yellow				
Eryngium aquaticum	Marsh Eryngo	purplish-blue	July-Sept					purplish- blue	purplish- blue	purplish- blue		
Eurybia spectabilis	Showy Aster	purple with yellow center	Aug-Oct						purple with yellow center	purple with yellow center	purple with yellow center	
Helenium pinnatifidum	Savanna Sneezeweed	yellow	April-May		yellow	yellow						
Helianthus angustifolius	Narrowleaf Sunflower	yellow	Sept-Oct							yellow	yellow	
Helianthus heterophyllus	Savanna Sunflower	yellow	Aug-Oct						yellow	yellow	yellow	
Hibiscus coccineus	Scarlet Hibiscus	red	July-Aug					red	red			
Hibiscus grandiflorus	Swamp Rose-mallow	pink/white	July-Aug					pink/white	pink/white			
Hibiscus moscheutos	Eastern Rose-mallow	white to pink with red throats	June-Aug					white to pink with red throats	white to pink with red throats			
Iris verna var. verna	Coastal Plain Dwarf Iris	blue with golden yellow sepal	March-May	blue with golden yellow sepal	blue with golden yellow sepal	blue with golden yellow sepal						
Iris virginica	Southern Blueflag	blue	April-May		blue	blue						
Kosteletskya virginica var. virginica	Marsh Mallow	pink	July-Oct					pink	pink	pink	pink	
Liatris elegans	Elegant Blazing-star	rosy-pink	Sept-Oct							rosy-pink	rosy-pink	
Lobelia elongata	Blue Lobelia	blue	Aug-Oct						blue	blue	blue	
Monarda punctata var. punctata	Eastern Horse-mint	yellow/purplish- pink	Aug-Sept						yellow/ purplish- pink	yellow/ purplish- pink		
Orontium aquaticum	Golden Club	yellow	March-April	yellow	yellow							
Pontederia cordata var. cordata	Pickerelweed	purple	June-Aug				purple	purple	purple			
Pityopsis graminifolia var. tenuifolia	Narrow-leaved Silkgrass	yellow	Sept-Oct							yellow	yellow	
Rhexia alifanus	Smooth Meadow- beauty	pink	May-Sept			pink	pink	pink	pink	pink		
Solidago sempivirens var. mexicana	Seaside Goldenrod	yellow	Sept-Nov							yellow	yellow	yellow
Stokesia laevis	Stoke's Aster	blue	July-Aug					blue	blue			
Yucca filamentosa	Spoonleaf Yucca	white/green	April-June		white/green	white/green	white/ green					
Zephyranthes atamasca	Atamasco Lily	white	March-April	white	white							
					Vines							
Ampelaster carolinianus	Climbing Aster	rose-pink	Sept-Oct							rose-pink	rose-pink	
Bignonia capreolata	Cross-vine	red and yellow	April-May		red and yellow	red and yellow						
Campsis radicans	Trumpet-creeper	orange	June-July				orange	orange				
Clematis crispa	Marsh Clematis	bluish-purple	June-August				bluish- purple	bluish- purple	bluish- purple			
Wisteria frutescens	American Wisteria	bluish-purple, lavender	April-May		bluish-purple, lavender	bluish-purple, lavender						
Gelsemium rankinii	Swamp Jessamine	yellow	March-April	yellow	yellow							
Ipomoea sagittata	Arrow-leaf Morning Glory	pink	July-Sept					pink	pink	pink		

PLANTS THAT ATTRACT POLLINATORS IN THE OUTER COASTAL PLAIN MIXED PROVIDENCE.

The following chart lists plants that attract pollinators. It is not exhaustive, but provides guidance on where to start. Annuals, herbs, weeds, and cover crops provide food and shelter for pollinators, too.

Botanical Name	Common Name	Color	Height	Flower Season	Sun	Soil	Visitation by pollinator	Also a host
					Trees & Shrubs			
Aesculus parviflora	Bottlebrush Buckeye	white	6-12'	July-August	shade to partial shade	moist, well drained	butterflies (zebra swallowtail), bumblebees	
Aesculus pavia	Red Buckeye	red, reddish- yellow	20-25′	April-May	shade to partial shade	moist	hummingbirds, bees, bumblebees	
Aronia arbutifolia	Red Chokeberry	white	to 15'	March-May	sun to partial shade	moist to wet	butterflies, bees	butterflies (Coral Hairstreak, Striped Hairstreak), moths (Bluish Spring, Praeclara Underwing)
Asimina parviflora	Small-fruited Pawpaw	reddish-maroon	6-9'	April-May	shade to partial shade	dry to moist	flies (fruit flies, green bottle flies), beetles, moths	
Callicarpa americana	American Beautyberry	lavander, pink	4-6′	June-July	sun to partial shade	dry to moist	bees, butterflies	
Clethra alnifolia	Sweet Pepperbush	white	4-9'	July	sun	moist to wet, acidic	butterflies (Great Purple Hairstreak, Snout butterfly), bees (honeybees, others), hummingbirds	
Clinopodium georgianum	Georgia Savory	light pink	12-18"	July-Sept	sun to partial shade	dry	bees	
Crataegus aestivalis	Mayhaw	white	12-18′	March-April	shade to partial shade	mesic to wet	flies (midges, others)	butterflies
Cyrilla racemiflora	Ti-ti, Leatherwood	white	5-15′	May-July	sun to partial shade	moist to wet	bees (honeybees, others), butterflies	
Erythrina herbacea	Coral Bean	red	to 24'	May-July	sun to partial shade	dry	butterflies	
Fothergilla gardenii	Fothergilla	white	2-4'	March-May	sun to partial shade	moist	bees (honeybees, others)	
Gordonia lasianthus	Loblolly Bay	white	to 75'	July-Sept	sun to shade	moist to wet, acidic	bees	
Halesia diptera var. diptera	Two Wing Silverbell	white	to 30'	April-May	sun to partial shade	moist to wet	bees, butterflies	
Ilex coriacea	Big Gallberry	white	to 15'	March-May	sun to partial shade	wet	bees	butterflies
Ilex decidua var. decidua	Possum-haw	white	to 20'	March-May	shade to partial shade	mesic to wet	bees	butterflies (American Holly Azure)
Ilex glabra	Inkberry	white	4-6′	May-June	sun to partial shade	moist to wet	bees, flies	butterflies (American Holly Azure)
Ilex vomitoria	Yaupon	white	10-12'	March-May	sun to partial shade	dry	bees	butterflies
Illicium floridanum	Purple Anise	maroon	8-9'	April-May	shade to partial shade	moist to wet, acidic	hummingbirds, butterflies, bees	
Itea virginica	Virginia Sweetspire	white	3-5′	May-June	sun to partial shade	moist	butterflies, bees	butterflies (American Holly Azure)
Magnolia grandiflora	Southern Magnolia	white	to 60'	May-June	shade	moist	beetles, bees	
Magnolia virginiana var. virginiana	Sweet Bay	white	6-60′	April	sun to partial shade	moist to flooded	bees (honeybees), beetles	butterflies (Eastern Tiger Swallowtail, Spicebush Swallowtail)
Morella cerifera	Common Wax Myrtle	white	10-20′	April	sun to partial shade	moist to wet, salt tolerant	bees	butterflies (Red-banded Hairstreak)
Rhododendron alabamense	Alabama Azalea	white	5-6′	March-April	partial shade	moist	butterflies	
Rhododendron atlanticum	Coastal Azalea	pinkish white	3-6′	April-May	partial shade	moist	butterflies (skippers, swallowtails), hummingbirds	butterflies (Striped Hairstreak, Brown Elfin, Gray Comma)
Rhododendron austrinum	Florida Azalea	yellowish-orange	8-10'	April	partial shade	moist	hummingbirds, butterflies	butterflies
Sabal minor	Dwarf Palmetto	white	4-6′	June-July	sun to partial shade	moist to wet	bees (honeybees, others)	
Stewartia malacodendron	Silky Camellia	white	to 20'	May-June	sun to partial shade	moist, acidic	bees, butterflies	
Styrax americanus var. americanus	American Snowbell	white	8-10'	April-June	shade to partial shade	moist	bees	
Styrax grandifolius	Bigleaf Snowbell	white	to 20'	April-May	shade to partial shade	moist	bees (bumble bees, others), butterflies	
Vaccinium crassifolium	Creeping Blueberry	white	4-8"	April-May	sun to partial shade	moist	bees, butterflies	butterflies



					e Di .				
Botanical Name	Common Name	Color	Height	Flower Season	Sun	Soil	Visitation by pollinator	Also a host	
Viburnum nudum	Possumhaw	white	6-8'	April-May	shade to sun	moist to wet	butterflies (Baltimore Checkerspot, Red-spotted Purple, Spring Azure, Appalachian Azure, Striped Hairstreak, White M Hairstreak), bees, beetles, flies	butterflies (Baltimore Checkerspot, Spring Azure)	
Perennial Flowers									
Asclepias lanceolata	Red Milkweed	orange-red	3-5'	June-August	sun to partial shade	moist to wet	bees, moths	butterflies (Monarch, Queen)	
Bigelowia nudata	Rayless Goldenrod	yellow	15-24"	Aug-Oct	sun to partial shade	moist to wet	bees		
Boltonia caroliniana	Carolina Doll's- daisy	white/pink	12-40"	Aug-Oct	sun to partial shade	moist	bees	butterflies (Skippers)	
Conradina canescens	Gray Rosemary	light purple	to 3'	January-May	sun to partial shade	dry, sand	bees (blueberry bee, others)		
Chrysogonum virginianum var. australe	Gulf Coast Green- and-gold	yellow	4-6"	March-May	partial shade	moist to submoist	bees, flies		
Coreopsis falcata	Pool Coreopsis	yellow	25-80"	May-July	sun to partial shade	wet	butterflies (Sulphur)	butterflies	
Eurybia spectabilis	Showy Aster	purple with yellow center	1-2′	Aug-Oct	sun to partial shade	dry	butterflies, bees	butterflies	
Helenium pinnatifidum	Savanna Sneezeweed	yellow	8-40"	April-May	sun to partial shade	moist to wet	bees, butterflies		
Helianthus angustifolius	Narrowleaf Sunflower	yellow	5-7′	Sept-Oct	sun	moist to wet	butterflies (White Indigo Duskywing, Buckeye, Silvery Checkerspot), bees	butterflies (Silvery Checkerspot, Gorgone Checkerspot, Painted Lady)	
Helianthus heterophyllus	Savanna Sunflower	yellow	8-15"	Aug-Oct	sun to partial shade	wet	bees		
Hibiscus coccineus	Scarlet Hibiscus	red	to 3'	July-Aug	sun	wet	butterflies (Checkered Skipper)	butterflies	
Hibiscus grandiflorus	Swamp Rose- mallow	pink/white	4-6'	July-Aug	sun	moist to wet	flies (syrphid flies)		
Hibiscus moscheutos	Eastern Rose- mallow	white to pink with red throats	5-7′	June-Aug	sun	moist to wet	hummingbirds, butterflies (Cloudless Sulphur, Dukes' Skipper)	butterflies (Painted Lady)	
Iris verna var. verna	Coastal Plain Dwarf Iris	blue with golden yellow sepal	6-12"	March-May	shade to partial shade	dry	bees		
Iris virginica	Southern Blueflag	blue	24-40"	April-May	sun	wet to moist	butterflies (Sliver Spotted Skipper, Palamedes Swallowtail, Two-spotted Skipper), bumblebees, beetles		
Liatris elegans	Elegant Blazing- star	rosy-pink	3-5'	Sept-Oct	sun to partial shade	dry	butterflies, bees		
Lobelia elongata	Blue Lobelia	blue	24-36"	Aug-Oct	sun to partial shade	mesic to wet, inundated	butterflies		
Monarda punctata var. punctata	Eastern Horse- mint	yellow/purplish- pink	15-24"	Aug-Sept	sun to partial shade	dry, sandy	bees (bumblebees, honeybees, Miner bees, Plasterer bees), moths, butterflies (Silver-spotted Skipper), hummingbirds, wasps	moths (Gray Marvel, Pyralid)	
Pontederia cordata var. cordata	Pickerelweed	purple	1-3′	June-Aug	sun to partial shade	wet or innundated	butterflies (skippers)		
Pityopsis graminifolia var. tenuifolia	Narrow-leaved Silkgrass	yellow	8-15"	Sept-Oct	sun to partial shade	dry	bees (bumblebees, sweatbees)	butterflies	
Rhexia alifanus	Smooth Meadow- beauty	pink	20-40"	May-Sept	sun to partial shade	moist to wet, inundated	bees		
Solidago sempivirens var. mexicana	Seaside Goldenrod	yellow	1-6′	Sept-Nov	sun	moist to wet	butterflies, beetles, bees	butterflies	
Stokesia laevis	Stoke's Aster	blue	1-2'	July-Aug	sun to partial shade	moist	butterflies (Great Spangled Fritillary), honeybees		
Yucca filamentosa	Spoonleaf Yucca	white/green	3-9'	April-June	sun	dry to moist, well drained	moths (yuuca moths)		
Zephyranthes atamasca	Atamasco Lily	white	3-12"	March-April	sun to partial shade	moist to wet	moths (hawk moths?)		
					Vines				
Ampelaster carolinianus	Climbing Aster	rose-pink	10-20′	Sept-Oct	sun to partial shade	moist to dry	bees (sweatbees, leafcutter bees)		
Bignonia capreolata Campsis radicans	Cross-vine Trumpet-creeper	red and yellow orange	30-45' 30-45'	April-May June-July	sun to partial shade sun	moist moist to dry	hummingbirds, bumblebees hummingbirds, bumblebees	moths (Plebeian Sphinx,	
Clematis crispa	Marsh Clematis	bluish-purple	10-20′	June-August	sun	moist to wet	bees, butterflies	Pyralid)	
Wisteria frutescens	American Wisteria	bluish-purple, lavender	to 30'	April-May	sun to partial shade	moist to wet	butterflies (Juvenal's Duskywing)	butterflies (Silver-spotted Skipper, Long-tailed Skipper)	
Gelsemium rankinii	Swamp Jessamine	yellow	10-20′	March-April	sun	moist to wet	bees (aphid bee, blueberry bee, others), flies	supper, rong talled skipper)	
Ipomoea sagittata	Arrow-leaf Morning Glory	pink	to 15'	July-Sept	sun	moist to wet	bees (bumblebees, others), hummingbirds		

HABITAT HINTS

FOR THE OUTER COASTAL PLAIN MIXED PROVINCE

HABITAT REQUIREMENTS FOR BEE-POLLINATED GARDEN FLOWERS AND CROPS											
	Bumble	Digger	Lg Carpenter	Sm Carpenter	Squash/ Gourd	Leafcutter	Mason	Sweat	Plasterer	Yellow- faced	Andrenid
					FLOWER	S					
Catalpa			Х								
Catnip	Х	х					х				
Clover		Х									Х
Columbine	Х										
Cow parsley										Х	
Goldenrod	Х	Х				Х		Х			
Impatiens	Х										
Irises	Х		Х								
Lavender	Х	Х	Х			Х					
Milkwort								Х			
Morning glory				Х							
Penstemon	Х	Х					Х				
Passion flowers			Х								
Phacelia	Х	Х		Х		Х	х	Х	Х		Х
Potentilla										Х	
Rose	Х		Х				Х	Х		Х	
Salvia	Х	Х	Х			Х	Х				
Saxifrages								Х		Х	
Sorrel				Х							
Sunflowers	Х	х	Х	Х		Х		Х	Х		Х
Violet								Х			Х
Wild Mustard		Х							Х		
Willow catkins									Х		Х
					CROPS						
Almond	Х						х				Х
Apple							х				
Blueberry	Х	х									Х
Cherry							х				Х
Eggplant	Х		Х					Х			
Gooseberry	Х										Х
Legumes	Х	Х				Х		Х			
Water melon	Х							Х			
Squash/ Pumpkins/ Gourds			х		Х						
Tomatoes	Х	Х	Х					Х			
Thyme	Х	Х					Х	Х		Х	



HABITAT AND NESTING REQUIREMENTS:



Bumble Bees:

Abandoned mouse nests, other rodent burrows, upside down flower pots, under boards, and other human-made cavities. Colonies are founded by a queen in the spring and don't die out in the fall. New queens mate then and overwinter in a sort of hibernation. Bumble bees are usually active during the morning hours and forage at colder temperatures than honey bees, even flying in light rain.

Large carpenter bees:

Soft dead wood, poplar, cottonwood or willow trunks and limbs, structural timbers including redwood. Depending on the species, there may be one or two brood cycles per year. These bees can be active all day even in the hottest weather.

Digger bees:

Sandy soil, compacted soils, bank sides. Anthophorid bees (now in the Apidae) are usually active in the morning hours, but can be seen at other times.

Small carpenter bees:

Pithy stems including roses and blackberry canes. These bees are more active in the morning but can be found at other times.

Squash and Gourd bees:

Sandy soil, may nest in gardens (where pumpkins, squash and gourds are grown) or pathways. These bees are early risers and can be found in pumpkin patches before dawn. Males often sleep in the wilted flowers.

Leafcutter bees:

Pre-existing circular tunnels of various diameters in dead but sound wood created by emerging beetles, some nest in the ground. Leave dead limbs and trees to support not just pollinators but other wildlife. Leafcutter bees can be seen foraging throughout the day even in hot weather.

Mason bees:

Pre-existing tunnels, various diameters in dead wood made by emerging beetles, or human-made nesting substrates, drilled wood boards, paper soda straws inserted into cans attached to buildings. Mason bees are generally more active in the morning hours.

Sweat bees:

Bare ground, compacted soil, sunny areas not covered by vegetation. Like most bees, sweat bees forage for pollen earlier in the morning and then for nectar later.

Plasterer or cellophane bees:

Bare ground, banks or cliffs. Colletid bees can be active in the morning or later in the day.

Yellow-faced bees:

In dead stems. These bees are more active during morning hours.

Andrenid bees:

Sunny, bare ground, sand soil, under leaf litter or in soil in banksides and cliffs. These generally spring-active bees are most commonly seen on flowers during the morning when pollen and nectar resources are abundant.

"MONARCH
BUTTERFLIES
NEVER FAIL TO
CATCH THE
VISITOR'S EYE
AND ALWAYS
LEAD TO
A TEACHABLE
MOMENT."

-- LOGAN LEE, PRAIRIE SUPERVISOR MIDEWIN NATIONAL TALLGRASS PRAIRIE

A BASIC CHECKLIST

BECOME FAMILIAR WITH POLLINATORS IN YOUR LANDSCAPE.

- Watch for activity throughout the day and the seasons.
- Keep a simple notebook of when and what comes to your garden. NOTE: It is not necessary to identify each species when you first get started. Simply note if it is a bee that likes the yellow flower that blooms in the fall.
- Consult a local field guide or web site when you are ready to learn more details.

ADD NATIVE PLANTS TO ATTRACT MORE NATIVE POLLINATORS.

- **%** List the plants you currently have in your landscape.
- Determine when you need additional flowers to provide nectar and pollen throughout the growing season.
- Add plants that provide additional seasons of bloom, create variable heights for shelter, and attract the types of pollinators you want.
- Don't forget to include host plants that provide food and shelter for larval development.
- Contact your local native plant society or extension agent for more help.

USE POLLINATOR FRIENDLY LANDSCAPE PRACTICES TO SUPPORT THE POLLINATORS YOU ATTRACT.

- W Use Integrated Pest Management Practices to address pest concerns.
- Tolerate a little mess leave dead snags and leaf litter, keep areas bare for ground nesting insects, and leave some weeds that provide food for pollinators.
- Provide safe access to clean water.

NOTICE THE CHANGES THAT YOU HAVE HELPED TO CREATE!





Many books, websites, and people were consulted to gather information for this guide. Use this list as a starting point to learn more about pollinators and plants in your area.

BAILEY'S ECOREGION MAPS

USDA Forest Service

fs.fed.us/land/ecosysmgmt/ecoreg1_home.html

POLLINATION/POLLINATORS

Pollinator Partnership pollinator.org

North American Pollinator Protection Campaign nappc.org

Bee Friendly Gardening pollinator.org/bfg

Natural Resources Conservation Service nrcs.usda.gov

USDA Forest Service fs.fed.us/wildflowers/pollinators/

Wild Farm Alliance wildfarmalliance.org

Xerces Society Pollinator Program xerces.org

Illinois Natural History Survey inhs.uiuc.edu

The Forgotten Pollinators
Buchmann, S.L. and G.P. Nabhan.
1997. Island Press: Washington, DC.

Status of Pollinators in North America 2007. The National Academies Press: Washington, DC.

NATIVE PLANTS/GARDENING

Plant Conservation Alliance nps.gov/plants

Seeds of Success nps.gov/plants/sos

Lady Bird Johnson Wildflower Center

wildflower.org/plants/

USDA Hardiness Zone Map usna.usda/Hardzone/

U.S. National Arboretum usna.usda.gov/Hardzone/ushzmap. html

USDA, NRCS. 2007. The PLANTS Database

plants.usda.gov

NATIVE BEES

Alternative Pollinators: Native Bees National Sustainable Information Service

by Lane Greer, NCAT Agriculture Specialist, Published 1999, ATTRA Publication #IP126 attra.ncat.org/attra-pub/nativebee. html

Plants Attractive to Native Bees Agriculture Research Service ars.usda.gov/Research/docs. htm?docid=12052

Bees of the World

Christopher O'Toole and Anthony Raw. 1999. Blandford. London, UK.

BUTTERFLIES AND MOTHS

Butterflies and Moths of North America.

Opler, Paul A., Harry Pavulaan, Ray E. Stanford, Michael Pogue, coordinators. 2006. butterfliesandmoths.org/

Butterflies of North America

Jim Brock and Kenn Kaufman. 2003. Houghton Mifflin. New York, NY.

North American Butterfly Association naba.org

FEEDBACK

We need your help to create better guides for other parts of North America. Please e-mail your input to feedback@pollinator.org or fax to 415-362-3070.

- **%** How will you use this guide?
- Do you find the directions clear? If not, please tell us what is unclear.
- Is there any information you feel is missing from the guide?
- **%** Any other comments?

THANK YOU
FOR TAKING
THE TIME TO HELP!

























RESEARCH AND WRITING:

ELIZABETH L. LEY STEPHEN BUCHMANN, PH.D. **GARY KAUFFMAN** KATHERINE MCGUIRE

EDITORIAL:

LAURIE DAVIES ADAMS AND LARRY STRITCH, PH.D.

PRODUCTION SUPERVISION:

KATHERINE MCGUIRE

DESIGN:

MARGUERITE MEYER

CONCEPT REVIEW:

American Farm Bureau Federation, Ron Gaskell Bureau of Land Management, Peggy Olwell, Carol Spurrier, Mary Byrne, Mary Tisdale, Elizabeth Wooster National Garden Association, Susanne DeJohn Plant Conservation Alliance - Edward Fletcher, Jean Giblette, Mary Ann Lawler, Ron Smith

Smithsonian Institute, Department of Botany, Gary Krupnick, Ph.D.

USDA - CSREES, Greg Crosby, Ph.D., Leslie Gilbert, Ph.D.

USDA - Forest Service, David Pivorunas, Larry Stritch, Ph.D.

USDA - Natural Resource Conservation Service, Doug Holy, Hilda Diaz-Soltero

USDOI - US Fish and Wildlife Service, Karen Anderson, Don MacLean, Patricia DeAngelis, Ph.D.

USGS - Steve Hilburger, Elizabeth Sellers

PHOTO CONTRIBUTOR:

dangphoto.net

ILLUSTRATIONS:

Carolyn Vibbert

For a copy of this brochure, or for another region, visit pollinator.org

